### Oracle® Collaboration Suite

Concepts Guide 10*g* Release 1 (10.1.2) **B25491-03** 

July 2006



Oracle Collaboration Suite Concepts Guide, 10g Release 1 (10.1.2)

B25491-03

Copyright © 1993, 2006, Oracle. All rights reserved.

Primary Author: Joseph Onorato

Contributing Author: Robin M. Clark, Raymond Gallardo, Neal Kaplan, Madhubala Mahabaleshwar, Ellie Stiller, Ginger Tabora, Nick Taylor

Contributor: Charles Colt, Susan Shepard, Joshua Stanley, David Wood

The Programs (which include both the software and documentation) contain proprietary information; they are provided under a license agreement containing restrictions on use and disclosure and are also protected by copyright, patent, and other intellectual and industrial property laws. Reverse engineering, disassembly, or decompilation of the Programs, except to the extent required to obtain interoperability with other independently created software or as specified by law, is prohibited.

The information contained in this document is subject to change without notice. If you find any problems in the documentation, please report them to us in writing. This document is not warranted to be error-free. Except as may be expressly permitted in your license agreement for these Programs, no part of these Programs may be reproduced or transmitted in any form or by any means, electronic or mechanical, for any purpose.

If the Programs are delivered to the United States Government or anyone licensing or using the Programs on behalf of the United States Government, the following notice is applicable:

U.S. GOVERNMENT RIGHTS Programs, software, databases, and related documentation and technical data delivered to U.S. Government customers are "commercial computer software" or "commercial technical data" pursuant to the applicable Federal Acquisition Regulation and agency-specific supplemental regulations. As such, use, duplication, disclosure, modification, and adaptation of the Programs, including documentation and technical data, shall be subject to the licensing restrictions set forth in the applicable Oracle license agreement, and, to the extent applicable, the additional rights set forth in FAR 52.227-19, Commercial Computer Software--Restricted Rights (June 1987). Oracle USA, Inc., 500 Oracle Parkway, Redwood City, CA 94065

The Programs are not intended for use in any nuclear, aviation, mass transit, medical, or other inherently dangerous applications. It shall be the licensee's responsibility to take all appropriate fail-safe, backup, redundancy and other measures to ensure the safe use of such applications if the Programs are used for such purposes, and we disclaim liability for any damages caused by such use of the Programs.

Oracle, JD Edwards, and PeopleSoft are registered trademarks of Oracle Corporation and/or its affiliates. Other names may be trademarks of their respective owners.

The Programs may provide links to Web sites and access to content, products, and services from third parties. Oracle is not responsible for the availability of, or any content provided on, third-party Web sites. You bear all risks associated with the use of such content. If you choose to purchase any products or services from a third party, the relationship is directly between you and the third party. Oracle is not responsible for: (a) the quality of third-party products or services; or (b) fulfilling any of the terms of the agreement with the third party, including delivery of products or services and warranty obligations related to purchased products or services. Oracle is not responsible for any loss or damage of any sort that you may incur from dealing with any third party.

# Contents

Preface	ix
Audience	ix
Documentation Accessibility	ix
Related Documents	х
Conventions	xii

# **1** Overview of Oracle Collaboration Suite

Oracle Collaboration Suite Applications Overview	1-1
Oracle Collaboration Suite 10g Calendar	1-2
Oracle Collaboration Suite 10g Content Services	1-2
Oracle Collaboration Suite 10g Discussions	1-3
Oracle Collaboration Suite 10g Mail	1-3
Oracle Collaboration Suite 10g Mobile Collaboration	1-3
Oracle Collaboration Suite 10g Real-Time Collaboration	1-4
Oracle Collaboration Suite 10g Search	1-4
Oracle Collaboration Suite 10g Voicemail & Fax	1-4
Oracle Collaboration Suite 10g Workspaces	1-5
Key Features and Functionality of Oracle Collaboration Suite	1-5
Development and Integration Tools	1-5
Centralized Management with Oracle Enterprise Manager	1-6
High Availability Deployment	1-6
Oracle Real Application Clusters	1-6
Load Balancing	1-6
Backup and Recovery	1-7
End-User Documentation Portal	1-7
Oracle Collaborative Portlets	1-8
Security	1-9
Simplified User Provisioning	1-10
Suite-level Contacts	1-10

# 2 Oracle Collaboration Suite Architecture

Oracle Collaboration Suite Infrastructure Tier Concepts	2-1
Oracle Database 10g and Oracle Collaboration Suite	2-2
Oracle Identity Management Components	2-2
Oracle Internet Directory	2-2

Oracle Application Server Single Sign-On	2-2
Oracle Delegated Administration Services	2-3
Oracle Directory Integration and Provisioning	2-3
Oracle Application Server Metadata Repository Schemas	2-3
Oracle Collaboration Suite Applications Tier Concepts	2-3

# 3 Oracle Collaboration Suite 10*g* Calendar Concepts

Oracle Calendar Features	3-1
Meetings, Tasks, Daily Notes and Contacts	3-2
Real-time Conflict Checking and Resolution Capabilities	3-2
Resource Coordination	3-2
Access and Designate Rights	3-2
Standalone Deployment Capabilities	3-3
Alerts, Notifications and Web Conferencing Integration	3-3
Data Synchronization with Oracle Calendar Sync	3-3
Global Address List	3-3
Administration Tools	3-3
Oracle Calendar Clients	3-3
Oracle Calendar Desktop Client	3-4
Oracle Connector for Outlook	3-5
Oracle Calendar Application System	3-6
Oracle Calendar Web Client	
Oracle Mobile Data Sync	
Oracle Calendar Web Services	3-8
Related Documentation for Oracle Calendar	3-8

# 4 Oracle Collaboration Suite 10*g* Content Services Concepts

About Oracle Content Services 4-	·- 1
Oracle Content Services Features 4-	-1
Oracle Content Services Folder Hierarchy 4-	-2
4-	-2
Libraries 4-	-2
Administration Levels 4-	-2
4-	-3
Group Management 4-	-3
User Reports 4-	-3
Quota 4-	-3
Setting User Preferences 4-	-4
	-4
Categories 4-	-4
Automatic and Manual Versioning 4-	-5
File Locking 4-	
4-Review Process	-5
Custom Review Processes 4-	-5
Automatic Workflows 4-	-6
4-Custom Workflows	-6
Edit-in-Place 4-	-6

Integrated Antivirus Solution	4-7
Trash and Archive	4-7
Records Management	4-7
Oracle Drive	
The Oracle Content Services Web Client	4-8
Links	4-9
Oracle Records Management	4-9
Oracle Records Management Add-In for Outlook 4	-10
Using Protocol Servers to Access Oracle Content Services 4	-11

# 5 Oracle Collaboration Suite 10*g* Discussions Concepts

About Oracle Discussions	5-1
Support for E-mail, Portal and Web Integration	5-1
Storage and Security	5-2
RSS Feeds	5-2
Web Services	5-2
The Oracle Discussions Web UI	5-2
Related Documentation for Oracle Discussions	5-3

# 6 Oracle Collaboration Suite 10*g* Mail Concepts

Oracle Mail Features	6-1
Oracle 10g Database Message Store	6-2
Simplified Administration	6-2
Open-Standards-Based Messaging	6-2
Routing Control and Anti-Virus Features	6-2
Archiving	6-3
Integration with Other Applications	6-3
Oracle Mail Clients	6-3
Oracle Web Access Client	6-3
Oracle Connector for Outlook	6-4
Oracle WebMail	6-5
Oracle Mozilla Extension	6-6
Related Documentation for Oracle Mail	6-6

# 7 Oracle Collaboration Suite 10*g* Mobile Collaboration Concepts

Oracle Mobile Push Mail	7-1
Oracle Mobile Data Sync	7-1
Oracle Mobile Access	7-2
Oracle Mobile Text Access	7-2
Oracle Mobile Browser Access	7-2
Oracle Mobile Voice Access	7-2
Oracle Mobile Notifications	7-2
Oracle Device Management	7-2
Related Documentation for Oracle Mobile Collaboration	7-3

### 8 Oracle Collaboration Suite 10*g* Real-Time Collaboration Concepts

What Is Real-Time Collaboration?	8-1
The Oracle Real-Time Collaboration Web Client	8-2
The Web Conferencing Console	8-3
Oracle Messenger Console	8-3
Oracle Real-Time Collaboration Add-in for Microsoft Office	8-4
Real-Time Collaboration Sites	8-4

### 9 Oracle Collaboration Suite 10*g* Search Concepts

Overview of Oracle Collaboration Suite Search	9-1
Related Documentation for Oracle Collaboration Suite Search	9-2

### 10 Oracle Collaboration Suite 10g Voicemail & Fax Concepts

Oracle Voicemail & Fax Features	10-1
Unified Message Store	10-2
Voice Over IP Deployment Flexibility	10-2
Adherence to Industry Standards	10-2
Fax Capabilities	10-2
Wireless Notifications	10-2
Voice Interface	10-2
Centralized Management	10-2
Development Tools	10-3
Simplified Administration	10-3
Oracle Voicemail & Fax End User Benefits	10-3
Related Documentation for Oracle Voicemail & Fax	10-4

#### 11 Oracle Collaboration Suite 10*g* Workspaces Concepts

About Oracle Workspaces	11-1
Web Services	11-1
Re-use of Oracle Collaboration Suite Data	11-2
The Oracle Workspaces Web UI	11-2
Related Documentation for Oracle Workspaces	11-3

#### 12 Oracle Collaboration Suite Management Concepts

Oracle Enterprise Manager 10g Application Server Control Console for Collaboration Suite	
Concepts	12-1
Oracle Enterprise Manager 10g Grid Control Concepts	12-2
Oracle Enterprise Manager 10g Database Control Concepts	12-3

### **13** Oracle Collaboration Suite Application Development Concepts

About Oracle Collaboration Suite Development Tools	13-1
Oracle Contacts Development Tools	13-1
Oracle Calendar Development Tools	13-1
Oracle Content Services Development Tools	13-2
Oracle Discussions Development Tools	13-3

Oracle Mail Development Tools	13-3
Oracle Real-Time Collaboration Development Tools	13-3
Oracle Workspaces Development Tools	13-3
The Collaboration-Enabled Enterprise	13-3
Content Management and Scheduling for Human Resources	13-4
Scheduling for Education Facilities	13-4
Content for E-Business Applications	13-5
Secure Communications	13-5
Portals	13-5
Workspace Services	13-6

# Index

# Preface

This Preface contains these topics:

- Audience
- Documentation Accessibility
- Related Documents
- Conventions

### Audience

This manual is intended for administrators who would like a conceptual overview of Oracle Collaboration Suite. It provides information about Oracle Collaboration Suite's architecture, its Infrastructure, Application and Client tiers, and its main features. This guide should be read before planning a deployment of Oracle Collaboration Suite and thus should be read before *Oracle Collaboration Suite Deployment Guide* and *Oracle Calendar Administrator's Guide*.

# **Documentation Accessibility**

Our goal is to make Oracle products, services, and supporting documentation accessible, with good usability, to the disabled community. To that end, our documentation includes features that make information available to users of assistive technology. This documentation is available in HTML format, and contains markup to facilitate access by the disabled community. Accessibility standards will continue to evolve over time, and Oracle is actively engaged with other market-leading technology vendors to address technical obstacles so that our documentation can be accessible to all of our customers. For more information, visit the Oracle Accessibility Program Web site at

http://www.oracle.com/accessibility/

#### Accessibility of Code Examples in Documentation

Screen readers may not always correctly read the code examples in this document. The conventions for writing code require that closing braces should appear on an otherwise empty line; however, some screen readers may not always read a line of text that consists solely of a bracket or brace.

#### Accessibility of Links to External Web Sites in Documentation

This documentation may contain links to Web sites of other companies or organizations that Oracle does not own or control. Oracle neither evaluates nor makes any representations regarding the accessibility of these Web sites.

#### **TTY Access to Oracle Support Services**

Oracle provides dedicated Text Telephone (TTY) access to Oracle Support Services within the United States of America 24 hours a day, seven days a week. For TTY support, call 800.446.2398.

# **Related Documents**

For more information about Oracle Collaboration Suite or its components, see these Oracle guides:

#### **Oracle Collaboration Suite-Level Documents**

- Oracle Collaboration Suite Administrator's Guide
- Oracle Collaboration Suite Deployment Guide
- Oracle Collaboration Suite High Availability Guide
- Oracle Collaboration Suite Migration and Coexistence Guide
- Oracle Collaboration Suite Security Guide
- Oracle Collaboration Suite Upgrade Guide

#### **Oracle Enterprise Manager**

• Oracle Enterprise Manager Configuration for Oracle Collaboration Suite

#### Installation and Migration

- Oracle Collaboration Suite Installation Guide for Solaris Operating System
- Oracle Collaboration Suite Installation Guide for Microsoft Windows
- Oracle Collaboration Suite Quick Installation Guide for Solaris Operating System
- Oracle Collaboration Suite Installation Guide for Linux
- Oracle Collaboration Suite Quick Installation Guide for Linux
- Oracle Collaboration Suite Quick Installation Guide for Microsoft Windows
- Oracle Collaboration Suite Installation Guide for hp-ux
- Oracle Collaboration Suite Oracle Voicemail & Fax and Oracle Web Conferencing Conversion Servers Installation and Upgrade Guide for Microsoft Windows
- Oracle Collaboration Suite Installation Guide for AIX Based Systems

#### Address Book

- Oracle Collaboration Suite Contacts Java API Reference
- Oracle Collaboration Suite Address Book Application Developer's Guide

#### **Oracle Calendar**

- Oracle Calendar Administrator's Guide
- Oracle Calendar Reference Manual

- Oracle Calendar SDK Java API Reference
- Oracle Calendar Web Services Java API Reference
- Oracle Calendar Application Developer's Guide

#### **Oracle Content Services**

- Oracle Content Services Administrator's Guide
- Oracle Content Services Application Developer's Guide
- Oracle Content Services Application Administrator's Guide
- Oracle Records Management Administrator's Guide
- Oracle Content Services Web Services Java API Reference

#### **Oracle Discussions**

• Oracle Discussions Java API Reference

#### **Oracle Mail**

- Oracle Mail Administrator's Guide
- Oracle Mail Java API Reference
- Oracle Mail Application Developer's Guide

#### **Oracle Mobile Collaboration**

Oracle Mobile Collaboration Administrator's Guide

#### **Oracle Real-Time Collaboration**

- Oracle Real-Time Collaboration Administrator's Guide
- Oracle Real-Time Collaboration Application Developer's Guide

#### **Oracle Voicemail & Fax**

Oracle Voicemail & Fax Administrator's Guide

#### **Oracle Workspaces**

- Oracle Workspaces Java API Reference
- Oracle Workspaces Application Developer's Guide

#### **Release Notes**

- Oracle Collaboration Suite Release Notes for Solaris Operating System
- Oracle Collaboration Suite Release Notes for Microsoft Windows
- Oracle Collaboration Suite Release Notes for Linux
- Oracle Collaboration Suite Release Notes for hp-ux
- Oracle Collaboration Suite Release Notes for AIX Based Systems

#### **Licensing Information**

• Oracle Collaboration Suite Licensing Information

# Conventions

Convention	Meaning
boldface	Boldface type indicates graphical user interface elements associated with an action, or terms defined in text or the glossary.
italic	Italic type indicates book titles, emphasis, or placeholder variables for which you supply particular values.
monospace	Monospace type indicates commands within a paragraph, URLs, code in examples, text that appears on the screen, or text that you enter.

The following text conventions are used in this document:

# Part I

# What is Oracle Collaboration Suite?

Part I of this guide contains the following chapters:

- Chapter 1, "Overview of Oracle Collaboration Suite"
- Chapter 2, "Oracle Collaboration Suite Architecture"

1

# **Overview of Oracle Collaboration Suite**

Until recently, business managers implementing systems for departmental communication and collaboration have been forced to choose between using fragmented applications from separate vendors, or collaborative products that did not meet all of their scalability, reliability, manageability, and security concerns. Oracle meets these concerns with Oracle Collaboration Suite 10*g*, a secure and reliable communications solution built on Oracle Database 10*g* and Oracle Application Server 10*g* Infrastructure.

Oracle Collaboration Suite integrates unstructured content, documents, e-mail, calendaring, workspaces, discussion boards and real-time collaboration into enterprise business processes. Additionally, Oracle Collaboration Suite's time management, content management and real-time collaboration functionality of Oracle Collaboration Suite is accessible through a wide range of clients and wireless devices, like PDAs, voice handsets, and the newest mobile phones on the market.

This chapter contains the following topics:

- Oracle Collaboration Suite Applications Overview
- Key Features and Functionality of Oracle Collaboration Suite

# **Oracle Collaboration Suite Applications Overview**

Oracle Collaboration Suite Applications is composed of several components working together to provide a powerful collaborative business solution. For example, Oracle Collaboration Suite 10g Calendar enables users to schedule and join Web conferences directly from their calendars, and faxes sent to Oracle Collaboration Suite users arrive directly in their inboxes.

Oracle Collaboration Suite Applications includes:

- Oracle Collaboration Suite 10g Calendar
- Oracle Collaboration Suite 10g Content Services
- Oracle Collaboration Suite 10g Discussions
- Oracle Collaboration Suite 10g Mail
- Oracle Collaboration Suite 10g Mobile Collaboration
- Oracle Collaboration Suite 10g Real-Time Collaboration
- Oracle Collaboration Suite 10g Voicemail & Fax
- Oracle Collaboration Suite 10g Workspaces

#### Oracle Collaboration Suite 10g Calendar

Oracle Calendar is the time management component of Oracle Collaboration Suite, combining group and resource scheduling functionality with a variety of access methods to give you up-to-date task management information.

Oracle Calendar is capable of free-time searches, multiple time zone support and UTF-8 encoding to support international deployments, e-mail and wireless alerts. Oracle Calendar supports multiple platforms and has an extensible Authentication, Compression and Encryption (ACE) framework for enhanced security.

See the Oracle Collaboration Suite 10g Calendar Concepts chapter in this guide for more information about Oracle Calendar.

See Oracle Calendar Administrator's Guide and Oracle Calendar Reference Manual for more information about Oracle Calendar administration, configuration, and troubleshooting.

#### **Oracle Calendar Application System**

The Oracle Calendar application system (OCAS) provides a set of shared proprietary APIs that interface with the Oracle Calendar server and run alongside the Oracle HTTP Server (OHS). The Oracle Calendar application system extends the functionality of Oracle Calendar by supplying you with a Web client, Web services, and mobile access to your calendar data.

See the Oracle Calendar Application System section in the Oracle Collaboration Suite 10g Calendar Concepts chapter of this guide for more information about the Oracle Calendar application system.

#### **Oracle Calendar Sync**

Oracle Calendar Sync is used to synchronize your Oracle Calendar data with your PDA, taking Oracle Calendar's functionality one step further. Oracle Calendar Sync works with Palm Desktop for Windows or Macintosh for Palm devices, or Microsoft ActiveSync with Pocket PCs.

See the Data Synchronization with Oracle Calendar Sync section in the Oracle Collaboration Suite 10g Calendar Concepts chapter of this guide for more information about synchronizing your Oracle Calendar data with your Palm or Pocket PC.

#### Oracle Collaboration Suite 10g Content Services

Oracle Content Services is an enterprise file server replacement, with added content management features that enable users to collaborate more efficiently.

Oracle Content Services provides:

- Support for file-sharing and collaboration protocols
- Collaboration based on shared folders
- Content management features like extensible metadata, versioning, and content-based searching
- Workflow integration for approval and routing
- User and administrator options for single file recovery
- Scalability, reliability, security, and platform independence

See the Oracle Collaboration Suite 10g Content Services Concepts chapter in this guide for more information about Oracle Content Services.

See Oracle Content Services Administrator's Guide for more information about Oracle Content Services administration, configuration, and troubleshooting.

#### Oracle Collaboration Suite 10g Discussions

Oracle Discussions is a scalable, manageable, and easy-to-use application for managing online discussion forums. Oracle Discussions enables you to post messages and questions, as well as share ideas on a particular theme or subject. The Oracle Collaboration Suite Discussions Web client is simple and intuitive, enabling you to perform simple or advanced searches through entire discussions, or within Favorites, Categories and Forums.

See the Oracle Collaboration Suite 10g Discussions chapter in this guide for more information about Oracle Discussions.

See "Managing Oracle Discussions" in Chapter 5 of *Oracle Collaboration Suite Administrator's Guide* for more about Oracle Discussions administration, configuration, and troubleshooting.

#### Oracle Collaboration Suite 10g Mail

Oracle Mail is Oracle Collaboration Suite's open-standards-based solution for enterprise-wide e-mail, voice mail and faxes. Oracle Mail messages can be accessed using any client compliant with IMAP4 or POP3. Oracle Mail provides directory services using the Lightweight Directory Access Protocol (LDAP) standards-compliant Oracle Internet Directory.

The following Oracle Collaboration Suite clients can be used to access Oracle Mail messages:

- The Oracle Web Access client brings together a user-friendly design with a rich feature set to offer a desktop-like experience in your browser.
- Oracle Connector for Outlook extends the functionality of Microsoft Outlook, providing Oracle Collaboration Suite users with a familiar and unified environment for e-mail, voice mail, fax, Web conferencing and real-time calendaring.
- Oracle WebMail is a completely browser-based client that provides Oracle Collaboration Suite users with all of the advantages of Internet computing.

See the Oracle Collaboration Suite 10g Mail Concepts chapter in this guide for more information about Oracle Mail.

See *Oracle Mail Administrator's Guide* for more information about Oracle Mail administration, configuration, and troubleshooting.

#### Oracle Collaboration Suite 10g Mobile Collaboration

Oracle Mobile Collaboration is a collection of applications that enables you to access your e-mail, voice mail, calendar, contacts, tasks, files and corporate directories from any device with wireless or voice access.

Oracle Collaboration Suite already includes the ability to access e-mail from wireless devices via any mobile browser or through voice commands. Oracle Mobile Push Mail extends this functionality, pushing e-mail messages to your mobile device in real time without requiring any intervention on your part.

Oracle Mobile Data Sync allows you to synchronize your handheld device over the air, without a cradle, desktop or corporate network. Oracle Mobile Access lets you use

voice commands to query information and Oracle Device Management provides you with provisioning functionality to get devices configured and running quickly. Administrators can activate user accounts, push mobile clients out to devices, and update devices with the latest upgrades using the functionality of these tools.

See the Oracle Collaboration Suite 10g Mobile Collaboration Concepts chapter in this guide for more information about Oracle Mobile Collaboration.

See *Oracle Mobile Collaboration Administrator's Guide* for more information about Oracle Mobile Collaboration system requirements, installation instructions, frequently asked questions and troubleshooting information.

#### Oracle Collaboration Suite 10g Real-Time Collaboration

Oracle Real-Time Collaboration is the real-time messaging and conferencing component of Oracle Collaboration Suite. Oracle Real-Time Collaboration lets you participate in chats and Web conferences as well as publish your presence and availability. Oracle Real-Time Collaboration can be configured to support public or private conferences, online seminars, or live support that begins with a chat session and ends with a full Web conference and desktop sharing between a support agent and customer.

You can integrate Oracle Real-Time Collaboration features into your company's Web sites. You can also create multiple *sites* that are customized for your company's line of business, all served from the same Real-Time Collaboration system.

Oracle Real-Time Collaboration provides secure data exchange with built-in system scalability and high-availability of all system servers. Administrative support features include real-time monitoring of processes and system components, quality of service, use and system reports, and complete archiving of all conference and messaging data for compliance with corporate reporting requirements.

See the Oracle Collaboration Suite 10g Real-Time Collaboration Concepts chapter in this guide for more information about Oracle Real-Time Collaboration.

See Oracle Real-Time Collaboration Administrator's Guide for more information about Oracle Real-Time Collaboration administration, configuration, and troubleshooting.

#### Oracle Collaboration Suite 10g Search

Oracle Collaboration Suite Search offers gives users of Oracle Collaboration Suite a configurable, all-in-one search solution across the following Oracle Collaboration Suite components: Oracle Mail, Oracle Calendar and Oracle Content Services. Oracle Collaboration Suite Search can also search across HMTL pages that are accessible by Oracle Ultra Search.

See the Oracle Collaboration Suite 10g Search Concepts chapter in this guide and the Oracle Collaboration Suite Search online help for more information about Oracle Collaboration Suite Search.

#### Oracle Collaboration Suite 10g Voicemail & Fax

Oracle Voicemail & Fax provides Oracle Collaboration Suite with centralized and secure message storage and retrieval for voice mail and faxes. It enhances the traditional voice mail system and fax capabilities with improved scalability, reliability, and accessibility features including e-mail access to voice and fax messages. In addition, it provides telephone processing, message delivery, browser based clients, and administration utilities.

Oracle Voicemail & Fax is designed to co-exist with legacy PBX systems, allowing your business to gradually migrate to the next generation of unified communication while using the Oracle Collaboration Suite data infrastructure.

See the Oracle Collaboration Suite 10g Voicemail & Fax Concepts chapter in this guide for more information about Oracle Voicemail & Fax.

See Oracle Voicemail & Fax Administrator's Guide for more information about Oracle Voicemail & Fax's system requirements, installation instructions, and troubleshooting information.

#### Oracle Collaboration Suite 10g Workspaces

Oracle Workspaces leverages the applications of Oracle Collaboration Suite and makes them available to you as you need them. Within a Workspace, you can share documents, hold discussions, administer meetings and manage tasks. This occurs with no unnecessary duplication of content; the original collaborative content is accessed and modified where it resides.

The Oracle Workspaces SDK enables you to take advantage of Oracle Workspaces services within the scope of your own applications. Applications developed with the Oracle Workspaces SDK share core features with the Oracle Workspaces clients, allowing you to switch tools as you see fit.

See the Oracle Collaboration Suite 10g Workspaces Concepts chapter in this guide for more information about Oracle Workspaces.

See "Managing Oracle Workspaces" in Chapter 5 of *Oracle Collaboration Suite Administrator's Guide* for more about Oracle Workspaces administration, configuration, and troubleshooting.

### Key Features and Functionality of Oracle Collaboration Suite

This section describes the main features and benefits of Oracle Collaboration Suite:

- Development and Integration Tools
- Centralized Management with Oracle Enterprise Manager
- High Availability Deployment
- Backup and Recovery
- End-User Documentation Portal
- Oracle Collaborative Portlets
- Security
- Simplified User Provisioning
- Suite-level Contacts

#### Development and Integration Tools

Oracle Collaboration Suite includes a robust set of Web services and SDKs. Developers can use these tools to enhance the functionality of an existing business to support the integration of additional collaboration functionality into the context of a business process, workflow, or technical application.

See the Oracle Collaboration Suite Application Development Concepts chapter in this guide for more information about the available Oracle Collaboration Suite Web services and APIs.

Click the **Collaboration Suite Development Center** link on the Oracle Collaboration Suite Welcome page for information and resources you need to extend, integrate, and customize your collaborative applications.

#### Centralized Management with Oracle Enterprise Manager

Oracle Enterprise Manager is a tool for managing the components of Oracle Collaboration Suite. Enterprise Manager lets you perform all management tasks, including real-time use and performance monitoring, configuration, and control operations such as starting and stopping processes.

See the Oracle Collaboration Suite Management Concepts chapter in this guide for more information about Oracle Enterprise Manager.

See Chapter 3, "Oracle Collaboration Suite Management Tools", in *Oracle Collaboration Suite Administrator's Guide* for information about using Oracle Enterprise Manager to manage the Infrastructure and Applications tiers of Oracle Collaboration Suite.

#### **High Availability Deployment**

A highly available deployment of Oracle Collaboration Suite is possible with technologies and best practices like clustering and load balancing. Process, node, and media failures, as well as human errors, can be mitigated using local high availability deployment models.

#### **Oracle Real Application Clusters**

Oracle Real Application Clusters (RAC) allows the Oracle Database to run any packaged or custom application unchanged across a set of clustered servers. This capability provides the greatest levels of availability and the most flexible scalability. If a clustered server fails, the Oracle Database can continue running on the surviving servers. This enables RAC to provide high availability, scalability, and redundancy during failures within the cluster. RAC accommodates all system types, from read-only data warehouse (DSS) systems to update-intensive online transaction processing (OLTP) systems.

#### Load Balancing

Load balancers can be employed to improve the availability of both clustered and non-clustered Oracle Collaboration Suite nodes.

Hardware load balancing involves placing a hardware load balancer in front of a group of Oracle Collaboration Suite nodes. The hardware load balancer routes requests to the nodes in a client-transparent fashion.

Web Cache supports content-aware load balancing and failover detection for Web-based applications. These features ensure that cache misses are directed to the most available and highest performing application server.

See Chapter 1 "Introduction to High Availability", in *Oracle Collaboration Suite High Availability Guide* for more conceptual information on high availability, RAC and load balancing in Oracle Collaboration Suite.

#### Backup and Recovery

Backing up and recovering data when required is one of the most important aspects of administration. The Oracle Collaboration Suite Recovery Manager is a backup and recovery tool that consists of a Perl script, a shell script, and associated configuration files.


You can use the Oracle Collaboration Suite Recovery Manager to perform a backup and recovery of configuration files, the Oracle Collaboration Suite Infrastructure, and the Applications tier. Note that the Applications tier includes the Oracle Calendar Server, which is automatically detected and included in each backup and recovery operation.

See Chapter 11, "Backing Up and Recovering Oracle Collaboration Suite", in *Oracle Collaboration Suite Administrator's Guide* for information about configuring and using the Oracle Collaboration Suite Recovery Manager to protect your data.

#### **End-User Documentation Portal**

The End-User Documentation Portal is a set of customizable HTML pages that provides an overview of Oracle Collaboration Suite's clients as well as information for downloading, installing, and configuring each Oracle Collaboration Suite client. The End-User Documentation Portal also includes links to the FAQ & Troubleshooting site on the Oracle Technology Network (OTN), as well as Oracle Collaboration Suite end-user tutorials.

#### Figure 1–1 End-User Documentation Portal



Administrators can easily host the End-User Documentation Portal. They can also customize the default content to show or hide content based on the Oracle Collaboration Suite components they are deploying at their site.

Figure 1–2 End-User Documentation Portal administrator's tool

# Views

Oracle Collaboration Suite (ocs.xml) Default View Edit Title				
Create new view based on this view Edit view				
Oracle Unified Messaging (ocs_unified_messaging.xml) Edit Title				
Create new view based on this view Select as default view Edit view				
Oracle Real-Time Collaboration (ocs_real-time_collaboration.xml) Edit Title				
Create new view based on this view	Select as default view	Edit view		
Oracle Content Services (ocs_content_services.xml) Edit Title				
Create new view based on this view	Select as default view	Edit view		

The image shows the End-User Documentation Portal administrator's tool, which includes buttons for adding, hiding and removing sections.

For more information about the End-User Documentation Portal, see "Client Deployment Using the End-User Documentation Portal" in Chapter 1 of *Oracle Collaboration Suite Deployment Guide*.

#### **Oracle Collaborative Portlets**

Oracle Collaborative Portlets is a set of portlet applications that combine to give users a summarized version of each Oracle Collaboration Suite component. Collaborative Portlets can be integrated into Oracle Application Server Portal to provide convenient access to Oracle Collaboration Suite's applications. Using Collaborative Portlets, you can see a snapshot of content directly in an Oracle Application Server Portal, or you can click the portlet header and open its Web client. For example, you can retrieve and open mail messages as well as prioritize mail messages within the Mail portlet itself or choose to click the Mail header and open the Oracle Web Access client.

Most portlets provide end-user level personalization options. For example, you can configure your Calendar portlet to display appointments in Day View or Week View. User personalization options are available from the Personalization link in most portlets and are available to users who have edit privileges.

_inks	Personalize Help	News			Heip
John Clark E-mail Voice Mail Calendar Jasks Workspace			Oracle Collaboration Suite 's who have tried Oracle Collaborat	ion Suite are positive for	ease c
Last updated 5:	15:23 PM EDT New Link Personalize Help	Last updated 4:47:25 PM EDT		Personalize	e Help
🗨 Fri	iday, June 10, 2005 🕑	Sender	Subject	Date	
Go 1	ro Today New Appt	maria.rodriguez@oracle.com	Web conference invitation : Untitled	6/10/05 4:55 PM	
Time 8:00 AM	Appointment	barry.wong@oracle.com	Web conference invitation : Conference wth Harry	6/10/05 4:55 PM	
9:00 AM Meetin 10:00 AM	ig with Barry Wong	Last updated 5:16:09 PM EDT		New M	iessag
10:00 AM		Web Conferencing			Help
12:00 PM Meetin	a with Michelle	Conference Title	Host	Date and Time	Join
1:00 PM	g men menone	Conference wth Harry	John Clark	6/10/05 8:00 PM	-08
101000000	v Notes & Day Events				
lo Daily Notes or D	ay Events	Title/ID	Key		
Last updated 5:	16:44 PM EDT New Appt	😫 Last updated 5:16:09 PM EDT		Start Join	New
asks	Help				
Title 🔺	Priority Due Complete				

Figure 1–3 A portal composed of Oracle Collaborative Portlets

For information about administering Oracle Collaborative Portlets, see "Managing Oracle Collaborative Portlets" in Chapter 5 of *Oracle Collaboration Suite Administrator's Guide*.

#### Security

Oracle Collaboration Suite is built on top of Oracle Database Oracle 10g and Oracle Application Server 10g Infrastructure, so it offers the highest levels of security.

The network architecture for Oracle Collaboration Suite allows your information technology department to set up multiple security zones. Typically, this consists of an intranet, a demilitarized zone (DMZ), and networks external to the intranet and DMZ, such as the Internet. Each zone can be separated by a firewall that is configured to monitor other firewalls, so that if one firewall fails, another takes over its duties.

Oracle Collaboration Suite provides the following security services:

#### Authentication

This service enables a system to verify the identity of users who request access to services or data. Authentication is a pre-requisite for other security services, such as access control, authorization, and accountability.

#### Authorization and Access Control

Authorization ensures that a system grants access to resources in compliance with the security policies defined for those resources. Access decisions are based on the authenticated identity and the privileges given to the requesting user.

#### Accountability and Intrusion Detection

Accountability ensures that users who access the system can be held accountable for their use of the system and system resources. This enables you to monitor system use to identify unauthorized users. Intrusion detection services are similar to accountability services, but they also detect and react to unauthorized use, including unauthorized use by authorized users, in real-time.

#### **Data Protection**

This service prevents unauthorized users from accessing sensitive data. You can protect the confidentiality of data sent through a public network by using encryption. You can also use encryption to protect highly sensitive data from users who bypass access control mechanisms of a system.

For information about the security of Oracle Collaboration Suite, see *Oracle Collaboration Suite Security Guide*.

#### Simplified User Provisioning

The Oracle Identity Management Self-Service Console simplifies the process of adding and provisioning users in Oracle Collaboration Suite. From this console, administrators can create, delete, edit, and provision users for Oracle Collaboration Suite Applications access. Users will be able to review information about themselves, change their password, their local time zone and look up other users in the directory.

For more information about the Oracle Identity Management Self-Service Console, see Chapter 4, "Managing Oracle Collaboration Suite Users and Groups" in *Oracle Collaboration Suite Administrator's Guide*.

#### Suite-level Contacts

Oracle Collaboration Suite 10g Contacts is an address book that is stored in a central location on the Oracle Internet Directory. Personal contacts that are created in Oracle Contacts using various Oracle Collaboration Suite clients are subsequently accessible through other Oracle Collaboration Suite components, such as Oracle Mail and Oracle Calendar. Oracle Contacts features are not available in Oracle Calendar standalone deployments.

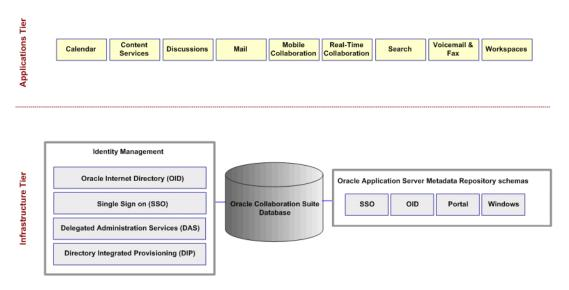
See Oracle Contacts Java API Reference for the Java API for Contacts.

# **Oracle Collaboration Suite Architecture**

Oracle Collaboration Suite is composed of three conceptual tiers, or layers. The Infrastructure tier of Oracle Collaboration Suite consists of Oracle Database 10g and the necessary Oracle Internet Directory components to support the second tier, the Applications Tier. The Applications tier consists of the components that are the heart of Oracle Collaboration Suite's functionality.

The third conceptual tier of Oracle Collaboration Suite is the Client tier. The Client tier of Oracle Collaboration Suite consists of the end-user applications that reside on client devices, such as desktops, laptops, wireless phones, and PDAs.

Figure 2–1 Oracle Collaboration Suite Architecture



This chapter consists of the following sections:

- Oracle Collaboration Suite Infrastructure Tier Concepts
- Oracle Collaboration Suite Applications Tier Concepts

# **Oracle Collaboration Suite Infrastructure Tier Concepts**

The Infrastructure tier of Oracle Collaboration Suite is the base tier of Oracle Collaboration Suite and consists of the following components:

Oracle Database 10g and Oracle Collaboration Suite

- Oracle Identity Management Components
- Oracle Application Server Metadata Repository Schemas

#### Oracle Database 10g and Oracle Collaboration Suite

Oracle Database 10g serves as the repository for the Oracle Collaboration Suite component schema information and Oracle Application Server 10g Metadata Repository. Depending on your needs, it is also possible to install Oracle Database 10g and then install the Oracle Collaboration Suite component schema and Oracle Application Server 10g Metadata Repository into this database.

#### **Oracle Identity Management Components**

Oracle Identity Management consists of the following components:

- Oracle Internet Directory
- Oracle Application Server Single Sign-On
- Oracle Delegated Administration Services
- Oracle Directory Integration and Provisioning

#### **Oracle Internet Directory**

Oracle Internet Directory is a general-purpose directory service that stores security and management information for Oracle Collaboration Suite. It provides authentication and a centralized user model, which enables the creation and management of users on an enterprise scale. It also enables fast retrieval and centralized management of information about dispersed users and network resources.

As a result, Oracle Internet Directory offers the extensibility of LDAP v3 (Lightweight Directory Access Protocol Version 3) along with the high performance, security, scalability, robustness, and availability features of Oracle Database 10g.

Oracle Internet Directory uses Oracle Database 10*g* to support large amounts of directory information and uses shared LDAP servers and database connection pooling to support thousands of concurrent clients in sub-second search response times.

#### **Oracle Application Server Single Sign-On**

Oracle Application Server Single Sign-On enables you to use a single user name and password and, optionally, a realm ID, to access all features, applications, and accounts of Oracle Collaboration Suite. By using Oracle Application Server Single Sign-On, you can access all applications for which you are authorized, without having to re-enter a user name and password for each application.

When a user tries to access an application in Oracle Collaboration Suite, the user is redirected to the Oracle Application Server Single Sign-On server module. This Oracle HTTP Server module provides authentication to Oracle Collaboration Suite applications.

Oracle Application Server Single Sign-On provides the following benefits:

- **Convenient login:** You do not have to maintain a separate user name and password for each application that you access.
- Increased security: When a password is required only once, you are less likely to use simple, easily exposed passwords or to write these passwords down.

#### **Oracle Delegated Administration Services**

Delegated Administration Services (DAS) is a set of service units that enable directory administrators to delegate responsibilities to lower administrators or to end users.

The Oracle Internet Directory Self-Service Console is a tool that is built using Oracle Delegated Administration Services units. It comes prepackaged, but you can, if you wish, build your own tool using the same Oracle Delegated Administration Services units out of which the Oracle Internet Directory Self-Service Console is built.

#### Oracle Directory Integration and Provisioning

The Oracle Directory Integration and Provisioning platform enables you to integrate applications and other directories with Oracle Internet Directory. It provides all the interfaces and infrastructure necessary to keep the data in Oracle Internet Directory consistent with that in Oracle Collaboration Suite's applications and connected directories. Oracle Directory Integration and Provisioning also makes it easier for third-party vendors and developers to develop and deploy their own connectivity agents.

Based on the nature of integration, the Oracle Directory Integration and Provisioning platform provides two distinct services:

- The synchronization integration service, which keeps connected directories consistent with the central Oracle Internet Directory.
- The provisioning integration service, which sends notifications to target applications to reflect changes made to entries of interest, such as users and groups

#### Oracle Application Server Metadata Repository Schemas

The Oracle Application Server Metadata Repository is a part of any Oracle Collaboration Suite Infrastructure installation.

Essentially, the Oracle Application Server Metadata Repository is an Oracle Database 10g that is pre-seeded with schemas to support Oracle Collaboration Suite components and services. These stored schemas are used by Oracle Collaboration Suite components for organizing data in the Oracle Database.

Under the most common deployment scenarios, the Oracle Application Server Metadata Repository is created as part of a single Oracle Collaboration Suite Database. However, in deployments using several Oracle Collaboration Suite Databases, only one would contain the Oracle Application Server Metadata Repository.

Since the Oracle Application Server Metadata Repository is an Oracle Database 10g database, it can be managed using standard Oracle database procedures and tools.

See Chapter 3 "Deploying Oracle Collaboration Suite" in *Oracle Collaboration Suite Deployment Guide* for more information on deployment options for the Oracle Application Server Metadata Repository.

See the section "Managing the OracleAS Metadata Repository" in Chapter 6 of *Oracle Collaboration Suite Administrator's Guide* for information on managing the Oracle Application Server Metadata Repository.

# Oracle Collaboration Suite Applications Tier Concepts

The Applications tier of Oracle Collaboration Suite is composed of the components discussed in the section Oracle Collaboration Suite Applications Overview in Chapter

1, "Overview of Oracle Collaboration Suite". Each of these components is discussed in greater detail in the following chapters.

- Oracle Collaboration Suite 10g Calendar Concepts
- Oracle Collaboration Suite 10g Content Services Concepts
- Oracle Collaboration Suite 10g Content Services Concepts
- Oracle Collaboration Suite 10g Mail Concepts
- Oracle Collaboration Suite 10g Mobile Collaboration Concepts
- Oracle Collaboration Suite 10g Real-Time Collaboration Concepts
- Oracle Collaboration Suite 10g Search Concepts
- Oracle Collaboration Suite 10g Voicemail & Fax Concepts
- Oracle Collaboration Suite 10g Workspaces Concepts

# Part II

# **Oracle Collaboration Suite Applications**

Part II of this guide contains the following chapters:

- Chapter 3, "Oracle Collaboration Suite 10g Calendar Concepts"
- Chapter 4, "Oracle Collaboration Suite 10g Content Services Concepts"
- Chapter 5, "Oracle Collaboration Suite 10g Discussions Concepts"
- Chapter 6, "Oracle Collaboration Suite 10g Mail Concepts"
- Chapter 7, "Oracle Collaboration Suite 10g Mobile Collaboration Concepts"
- Chapter 8, "Oracle Collaboration Suite 10g Real-Time Collaboration Concepts"
- Chapter 9, "Oracle Collaboration Suite 10g Search Concepts"
- Chapter 10, "Oracle Collaboration Suite 10g Voicemail & Fax Concepts"
- Chapter 11, "Oracle Collaboration Suite 10g Workspaces Concepts"

# Oracle Collaboration Suite 10g Calendar Concepts

Oracle Collaboration Suite 10g Calendar is the time management and resource scheduling component of Oracle Collaboration Suite. The Oracle Calendar server centrally maintains and provides access to up-to-the-minute scheduling information for all Oracle Calendar users and resources. This centralization of information ensures that users are able to check each other's schedules with complete accuracy. This means there are no lags or message queues, and there is no replication for any calendar-related data. Oracle Calendar features e-mail and wireless alerts, support for multiple operating systems, desktop clients, a Web client, synchronization tools for hand-held devices and a framework for enhanced security. Additionally, Oracle Calendar can be deployed as a "standalone" product.

This chapter contains the following sections:

- Oracle Calendar Features
- Oracle Calendar Clients
- Oracle Calendar Application System
- Related Documentation for Oracle Calendar

# **Oracle Calendar Features**

The following sections describe the key features of Oracle Calendar:

- Meetings, Tasks, Daily Notes and Contacts
- Real-time Conflict Checking and Resolution Capabilities
- Resource Coordination
- Access and Designate Rights
- Standalone Deployment Capabilities
- Alerts, Notifications and Web Conferencing Integration
- Data Synchronization with Oracle Calendar Sync
- Global Address List
- Administration Tools

#### Meetings, Tasks, Daily Notes and Contacts

The building blocks of your agenda in will be Meetings. Meetings are blocks of reserved time in your schedule for any type of activity with a start and end time. You can use meetings to block off time in your Agenda for any amount of time, or even an entire day.

Oracle Calendar enables you to create tasks to keep track of ongoing projects and work that must be completed within a specific time frame. You can set reminders, add details and attach documents to those tasks.

Daily notes and day events can be created to keep track of who is out of the office, statutory holidays, a co-worker's birthday and more. You can make sure that no event is forgotten by setting reminders and notifications for your agenda entries.

You can keep track of your business and personal contacts using the Oracle Calendar desktop client or Oracle Connector for Outlook address book. Add notes to your contacts if you want to be reminded of deadlines or other important events.

#### **Real-time Conflict Checking and Resolution Capabilities**

Oracle Calendar offers real-time conflict checking and resolution capabilities to help ease the process of scheduling meetings and decrease the likelihood of absent invitees. When scheduling a meeting using the Oracle Calendar Web client or desktop client, click the Check Conflicts button to view scheduling conflicts with users or resources. If a conflict is found, you can use the Suggest Date and Time feature to have Oracle Calendar suggest a series of available times for all invitees. The AutoPick feature in Oracle Connector for Outlook offers similar functionality.

Before you schedule a meeting, use the Group View to quickly check what date and time best suits the schedules of the invitees, including resources. The Group View displays the agendas of the included users and resources, with unavailable time marked in red and mutually free time clearly indicated.

#### **Resource Coordination**

Administrators can designate shared property, such as a conference room or projector, as a resource, available for all connected users to reserve. You can perform a search for a resource based on a set of parameters (location, size, resource type) and "invite" the resource as you would any other user, thereby booking the resource and making it unavailable for other users to book during that time.

Resources can be set up to be reserved on a first-come, first-serve basis. Oracle Calendar also supports the booking of resources that require approval from an administrator. If you book a resource that requires approval, an e-mail is sent to the resource's administrator who then approves or rejects your request.

#### Access and Designate Rights

You can control how much of your calendar can be accessed by other users through the use of access rights. For example, you can grant one user access rights to view all your agenda entries marked as Normal while you grant another user access rights to view all your agenda entries marked as Normal and Personal.

Granting designate rights to other users allows them to create, modify, and reply to calendar events on your behalf. When granting designate rights, you can choose which type of calendar entries a particular designate has permission to create and modify. For example, you can grant one user the right to modify your meetings, notes, day events and tasks while you grant another user the right to modify only your tasks.

#### **Standalone Deployment Capabilities**

When the Oracle Calendar server is installed, by default it is integrated with the Oracle Internet Directory server and other components of Oracle Collaboration Suite. However, the Oracle Calendar server can also be deployed as a "standalone" application.

In such installations, the Calendar server can be configured to use either an external or an internal directory. With an external directory, all user information is stored in a third-party LDAP directory server. With an internal directory, all user information is stored in the Oracle Calendar server database.

For more on deploying the Oracle Calendar as a standalone product, see chapter 5, "Deploying Oracle Calendar" in *Oracle Collaboration Suite Deployment Guide*.

#### Alerts, Notifications and Web Conferencing Integration

As part of a suite of collaborative applications, Oracle Calendar enables users to schedule and join Web conferences directly from their Calendars as well as send notifications. You can also set alert reminders for an alternate e-mail address, or even a wireless account.

#### Data Synchronization with Oracle Calendar Sync

Oracle Calendar Sync synchronizes your Oracle Calendar data with your PDA using Palm Desktop for Windows or Macintosh (Palm devices), or Microsoft ActiveSync (Pocket PC devices). This enables you to download meetings, contacts, daily notes, day events, holidays, and tasks to your PDA. You can make updates and then synchronize them back to Oracle Calendar through your device's synchronization process.

#### **Global Address List**

The Global Address List (GAL) is used by Oracle Calendar clients to select users (including non-calendar users), resources, distributions lists and event calendars from the directory server. The Global Address List is periodically downloaded from the server automatically by the Oracle Calendar desktop client and Oracle Connector for Outlook.

#### Administration Tools

The Oracle Calendar Administrator is a Web-based application management tool that provides easy access to basic system administration tasks on the Calendar server.

Using the Oracle Calendar administrator tool, you can:

- Start or stop Oracle Calendar server.
- Start or stop a node located on a server.
- Check the status of a remote calendar server.
- Add, delete, or edit user accounts, resources, event calendars, groups and holidays in the Oracle Calendar server database.

### **Oracle Calendar Clients**

Oracle Calendar offers several clients for communicating with the Calendar server. Although each client offers the same core functionality, each has unique advantages as well. Since all calendar information is stored centrally, you can install and use the clients interchangeably.

You can schedule meetings and events with other Calendar users, regardless of the platform or Oracle Calendar client they are using.

The following clients are available for Oracle Calendar:

- Oracle Calendar Desktop Client
- Oracle Connector for Outlook
- Oracle Calendar Web Client

#### **Oracle Calendar Desktop Client**

The Oracle Calendar desktop client provides the most full-featured access to your calendar data, with personal information management functionality and group and resource scheduling capabilities. With support for the latest Windows and Macintosh platforms, as well as Linux and Solaris, the Oracle Calendar desktop client fits into any multiple operating system environment, enabling users on different operating systems to schedule with each other seamlessly.

Figure 3–1 Oracle Calendar Desktop Client

John Clark 06-15-2005 - EST5EDT	
File Edit View Tools Window Help	
2 🗎 🕅 🎼 🗰 🦾 📖 🗰 🖊	₽\$\$ <b>``</b> \$\$ # 🏶
🚽 ┥ Today 🕨 🕨 🛃 🛛 Wednesday, Ju	n. 15, 2005 (Week 24)
8:00 am	ABuy office supplies 06-15-2005
8:30 am	
9:00 am Meeting with Max 9:00 am-10:00 am	×
9:30 am	
10:00 am	
10:30 am	
11:00 am	
11:30 am	
12:00 pm 🔔 Planning with Antonia Garcia 12:00 pm-1:30 pm	0
12:30 pm	
1:00 pm	
1:30 pm	
2:00 pm	
2:30 pm	
3:00 pm _ CC All All All All All All All All All	♥
3:30 pm	
4:00 pm	
4:30 pm	
5:00 pm	×
📌 Buy office supplies 🔂 Harry in at noon	
For Help, press F1	Friday, Jun. 10, 2005   5:46 pm   🛕   🕮 🛶 🏢

#### **Oracle Connector for Outlook**

Oracle Connector for Outlook extends the functionality of Microsoft Outlook by providing Oracle Collaboration Suite users with a unified environment for e-mail, voice mail, fax, Web conferencing and real-time calendaring. As a MAPI service provider, Oracle Connector for Outlook communicates directly with the Oracle Calendar and Oracle Mail servers. Oracle Connector for Outlook enables the following:

- **Contact sharing:** Oracle Connector for Outlook users can share their contacts with others, or view and search address books that have been shared with them.
- **Public folders:** Oracle Connector for Outlook administrators can share calendar, task and journal folders throughout the organization.
- Browse and view membership of mail distribution lists: Oracle Connector for Outlook enables you to browse through distribution lists in the Global Address List (GAL) and view the membership of that list.

#### **Oracle Connector for Outlook 10.1.3**

The latest release of Oracle Connector for Outlook has been redesigned as a multi-threaded application emphasizing network access and background server processing while you work, read emails and browse your Outlook folders. The new architecture now enables simultaneous access to the Oracle Calendar server and Oracle Mail server through pooled connections.

For a comprehensive list of new features and functionality in Oracle Connector for Outlook 10.1.3, see the "What's new" topic under "Getting started" in the Oracle Connector for Outlook online help.

🙆 Calend	dar - Microsoft Outlook			
<u> </u>	Eile Edit View Favorites Tools Actions Help			
<u>N</u> ew •	🛛 🎒 🔛 🗙 🛛 Go to To <u>d</u> ay 🚺 Day 🔝 Wor	We	ek 🌠 Week 🂱 Find 📴 😨 🐔 Resources 😤	
] 🍪   🗢	• → 🔁 🗉 🔚 💁 🕫 👼 Day/Week/	Mont	th View With A 👻 🖕	
Calenc	dar.		June 15, 2005 🧖	
	Wednesday, June 15	^		
	Buy office supplies		<u>SMTWTFS</u> 2930311234 12	
	泣: Harry in at noon		5 6 7 8 910 11 3 4 5 6 7 8 9	
<b>O</b> am			12 13 14 15 16 17 18 10 11 12 13 14 15 16	
8 <u>-</u>			19 20 21 22 23 24 25 17 18 19 20 21 22 23 26 27 28 29 30 24 25 26 27 28 29 30	
9.00	边ś Meeting with Max		<b>31</b> 1 2 3 4 5 6	
			🗅 🗹 TaskPad	
10			Click here to add a new Task	
			🖉 🗹 Mail final report	
11-00		=		
12 pm	忿 Planning with Antonia Garcia	-		
		-		
1		J		
2.00				
3	潋 Meeting with Michelle Rutherford	-		
400				
·		~		

Figure 3–2 Oracle Connector for Outlook

For more information about Oracle Connector for Outlook, see the section "Deploying Oracle Calendar" in Chapter 5 of *Oracle Collaboration Suite Deployment Guide*.

# **Oracle Calendar Application System**

Oracle Calendar includes several components, or plug-ins, that are managed in an application server framework called the Oracle Calendar application system (OCAS). OCAS provides a set of shared proprietary APIs that interface with the Oracle Calendar server and run alongside the Oracle HTTP Server (OHS). As with the Oracle Calendar server, the Oracle Calendar application system can also be deployed as a standalone application.

The following are the components of Oracle Calendar application system:

- Oracle Calendar Web Client
- Oracle Mobile Data Sync
- Oracle Calendar Web Services

For more on deploying the Oracle Calendar application system, see chapter 5 "Deploying Oracle Calendar in *Oracle Collaboration Suite Deployment Guide*.

# **Oracle Calendar Web Client**

The Oracle Calendar Web client provides all the time management tools you need to manage your time in an application you can access from anywhere using the Internet. You can use the Oracle Calendar Web client's intuitive interface to schedule meetings with other users, check for conflicts, book resources, create notes and manage tasks. Agendas can also be published for people without an Oracle Calendar account, offering added functionality such as sending a schedule to a partner or publishing resource availability for all employees.

Figure 3–3	Oracle Calenda	ar Web Client
------------	----------------	---------------

uu uu uu 🕼 🖉 🔊 🗱 🌾	i 🍅	۵ 🏄 🎋
Daily View Planner Mode   List Mode		Agenda of John Clark
riday 10 June 2005	🕂 🖣 Today 🔯 🕨 🗰	Printable Page
30 min. <b>Friday</b>	Other Me	etings
08:00 a.m. (+) 09:00 a.m. Meeting with Barry Wong ♥ B 09:00 a.m10:00 a.m. 10:00 a.m. (+) 11:00 a.m. (+) 12:00 p.m. Meeting with Michelle ♥	Image: Second structure       Image: Second structure         Image: Second structure       Image: Second structure <td>Day Events</td>	Day Events
12:00 p.m01:00 p.m. 01:00 p.m. (+)	*	
02:00 p.m. (+)	Task ☑ (100%) task 1 ☑ (0%) task 2 - Overdue	5
03:00 p.m. (+)		rdue
04:00 p.m. (+)	(100%) Call Ravi about the rep	port
05:00 p.m. (+)		

# **Oracle Mobile Data Sync**

Oracle Mobile Data Sync delivers remote synchronization of data stored in Oracle Collaboration Suite, including Calendar events, tasks and contacts, with any OMA-DS-enabled (formerly SyncML) device.

Users connect their devices to Oracle Mobile Data Sync through the Internet, using any standard HTTP connection. Based on its own capabilities, and your preferences, your device will automatically select the least expensive and most efficient method of establishing this connection (such as GPRS, Bluetooth or WiFi).

Dependencies on connections to the data server over a Local Area Network (LAN) or Virtual Private Network (VPN) are also no longer necessary. End-users maintain the flexibility to choose the OMA-DS-compliant device that best suits their needs, with the assurance that they will not lose any synchronization functionality. Oracle Mobile Data Sync is certified for most devices that support OMA-DS. PDAs that do not support OMA-DS out of the box synchronize with the Oracle Collaboration Suite using Synthesis AG's Synthesis SyncML Clients for PalmOS, Pocket PC, and MS Smartphone (Windows Mobile) PDA platforms. The Synthesis SyncML Clients are certified against the Oracle Sync Server.

Oracle Mobile Data Sync can be deployed to accept secure (SSL) connections. This means all your connections are encrypted, providing secure transmission of data from your device to Oracle Mobile Data Sync.

# **Oracle Calendar Web Services**

Oracle Calendar Web services includes SOAP-based Web services and a set of Java APIs that facilitate the use of these Web services.

See more about Oracle Calendar Web Services in the chapter Oracle Collaboration Suite Application Development Concepts.

# **Related Documentation for Oracle Calendar**

See Oracle Calendar Administrator's Guide and Oracle Calendar Reference Manual for more information about Oracle Calendar administration, configuration, and troubleshooting.

4

# Oracle Collaboration Suite 10g Content Services Concepts

Oracle Collaboration Suite 10g Content Services is a database-centric content management application that provides users with a comprehensive, integrated solution for file and document lifecycle management and business process automation. All Oracle Content Services content is stored in an Oracle database.

# About Oracle Content Services

This chapter discusses basic concepts that you should understand when using Oracle Content Services. Topics include the following:

- Oracle Content Services Features
- Oracle Records Management
- Using Protocol Servers to Access Oracle Content Services

# **Oracle Content Services Features**

The following sections describe the key features of Oracle Content Services:

- Oracle Content Services Folder Hierarchy
- Administration Levels
- Accessing Folders
- Group Management
- User Reports
- Quota
- Setting User Preferences
- Searching
- Categories
- Automatic and Manual Versioning
- File Locking
- Review Process
- Automatic Workflows
- Custom Workflows

- Edit-in-Place
- Integrated Antivirus Solution
- Trash and Archive
- Records Management
- Oracle Drive
- The Oracle Content Services Web Client
- Links

# **Oracle Content Services Folder Hierarchy**

Users log in to a single Site and can then see only the contents of that Site, regardless of whether they are members of other Sites. A user can only be logged in to one Site at a time. A Site folder can contain Containers, Libraries, or a combination of the two.

#### **Containers**

A Container is a special kind of folder that can contain other Containers or Libraries. Containers let Oracle Content Services administrators organize the folder hierarchy in a logical way. For example, Containers could be created for geographical regions or by department. Only Container Administrators can create and delete Containers. Containers can have default folder configuration settings that are inherited by Libraries created in the Container. In addition, a Container can be configured to disallow the creation of Libraries, or to limit who can create Libraries by enforcing a workflow for that Container.

#### Libraries

Libraries are the first level in the folder hierarchy where content is added. Members must be added to a Library, and only Configuration Administrators and members of a particular Library can see that Library inside of a Container or the Site folder. Libraries and Personal Libraries are the only folders that contain a trash folder. Libraries can contain files and folders, and have a quota associated with them.

# **Administration Levels**

There are two types of administration for Oracle Content Services: system administration and application administration.

- The System administration manages the Oracle Content Services domain by starting and stopping the nodes, services, and servers, tuning the system to ensure reliability and performance, creating, modifying, and deleting sites, as well as registering custom workflows. System Administration uses the Oracle Enterprise Manager 10g Application Server Control for Oracle Collaboration Suite to manage Oracle Content Services.
- Application administration involves managing users, quota, Libraries, categories, content, and records at the Site and Container level. Application administration is divided into multiple administrator roles that can be assigned at the Site level only, or at both the Site and Container level.

A single user can act in multiple roles. In addition, each role has a different set of access privileges.

See "About File Sharing and Access" in the online help for Oracle Content Services and Oracle Content Services Application Administrator's Guide for detailed information about administration levels and roles in Oracle Content Services. See *Oracle Content Services Administrator's Guide* for more information about administering Oracle Content Services.

### **Accessing Folders**

Oracle Content Services provides users with control over access to their work. Users can specify who may access any file, folder, or Library they manage. Oracle Content Services also contains a type of folder called a Container; Containers are accessible to all users. See Oracle Content Services Folder Hierarchy for more information.

If enabled, all Oracle Content Services users have a Personal Library. Each user has complete control over access to this Library.

By default, a file, folder, or Container inherits its sharing settings from its parent folder. An administrator of the file, folder, or Container can change inherited sharing settings.

#### **Access Roles**

Oracle Content Services security is based on roles. Oracle Content Services includes a set of default access roles that administrators can assign to users.

See "About File Sharing and Access" in the online help for Oracle Content Services and the *Oracle Content Services Application Administrator's Guide* for detailed information about roles.

#### Group Management

Oracle Content Services user groups let users communicate and collaborate efficiently. Users can create a group for the members of a project team, a special interest group, or any other collection of users.

Any Oracle Content Services user can create a new group, or search for and request to be added to existing groups.

These groups are not Oracle Internet Directory groups. They are logical groupings that users can create within an Oracle Content Services Site to streamline collaborative work in Oracle Content Services.

#### **User Reports**

Oracle Content Services provides reports that allow users to generate dynamic views of information. Oracle Content Services provides the following reports:

- My Recent Files: The My Recent Files report displays a list of the user's most recently accessed files.
- Locked Files: The Locked Files report displays all files that the user has locked.
- Checked-Out Files: The Checked-Out Files report displays all files that the user has checked out.
- My Requests: The My Requests report displays a filtered list of workflow requests.

### Quota

Quota is the measurement of storage use in Oracle Content Services. Each Library is allocated a quota by the Quota Administrator. The contents of each Library, including its Trash folder, count against the Library's allocated quota. When the Library's quota is exceeded, Library members cannot store additional content in the Library. The

Library's administrators can, however, request that the Quota Administrator increase the Library's quota.

Oracle Content Services provides a user interface for the Quota Administrator to view and change quotas, as well as a facility to browse or search for a Library by name. The Quota Administrator can view the allocated and used quota, and change the allocated quota for any Library.

See "About Folder and Library Management" in the online help for Oracle Content Services for detailed information.

### **Setting User Preferences**

Oracle Content Services users can customize account preferences from the User Preferences pages. Users can change the following options:

- The number of files to list in My Recent Files
- The default document language and character set
- Their FTP password

Users can set their user preferences (or accept the default values) when they first log in to Oracle Content Services.

See "User Preferences" in the online help for Oracle Content Services for detailed information.

# Searching

Users can conduct simple or advanced searches. A simple search searches for specified text in file names. Advanced searching lets users add, refine, and combine search criteria.

Users can also refine the search by using a Category Search to find files, based on their associated categories, and the attribute values of those categories. See Categories for more information.

See "Search Options" in the online help for Oracle Content Services for detailed information.

**Note:** In addition to the Oracle Content Services search feature, Oracle Collaboration Suite users can take advantage of Oracle Collaboration Suite Search.

# Categories

By associating Categories with files or folders and modifying the attributes of a Category, users can organize and classify their information. Users can also search for files by Category and a Category's attributes. The Oracle Content Services Category Administrator creates Categories.

Users can categorize files, folders, and links, by applying Categories to them on the File or Folder Properties window. Users that have been granted the permission to add, modify, or delete category information on a folder can also specify one or more required Categories for folders. Users must enter information for these Categories when uploading or checking in files.

See "About Categories" in the online help for Oracle Content Services for detailed information.

### Automatic and Manual Versioning

Users can retain a history of file modifications by creating and saving one or more versions of a file. Oracle Content Services lets users manage file versions with check-in/check-out functionality. The check-out functionality can only be performed on versioned files. To create a new version manually, users can check out a file. This locks the file and prevents other users from seeing changes by other users until the file is checked back in, which versions the file. Users can also set folders to version files automatically when they update files.

If automatic versioning is enabled, any overwrite operation creates a version of the overwritten document.

Users that have been granted Manager role on a folder can enable versioning for their folders, and set the versioning type: automatic or manual. The Version History table has a Type column, and the Version Properties page has a Version Type parameter that specifies whether a version is an automatic or manual version.

See "About Versioning" in the online help for Oracle Content Services for detailed information.

### File Locking

When users lock a file, they obtain exclusive access to that file. Other Oracle Content Services users are unable to edit the content and properties of the locked file. Users can lock a file manually, and files are locked automatically when they are edited through a client application, when the files are checked out, or when they are part of a review process. If a versioned file is locked, its version history is also locked.

See "About File Management," "About Workflow," and "About Review Processes" in the online help for Oracle Content Services for detailed information.

# **Review Process**

Users can submit files for review to a specified set of reviewers. These reviewers fall into two categories: Approvers, who can approve or reject the file, or reviewers, who can view the file but cannot approve or reject it.

Oracle Workflow is the key component of a review process in Oracle Content Services. Using a review process, any Library member can submit for review one or more files to other members of their Library. A review process ends in the approval or rejection of these files, or the process can expire or be canceled prior to their approval or rejection. Members can be either approvers or reviewers of a review process:

Users can also specify that files approved in a review process be automatically moved to a new location, copied to a new location, versioned, or deleted.

When you complete the review process, the initiator is notified of the approval or rejection of the review process.

See "About Review Processes" and "About Workflow" in the online help for Oracle Content Services for detailed information.

#### **Custom Review Processes**

The System Administrator can create custom review processes, also called workflow processes, to use in Oracle Content Services. A *workflow designer*, a person with the necessary skills to design a workflow process in Oracle JDeveloper, creates the custom workflow process. Then, the Instance Administrator registers the custom workflow process with Oracle Content Services.

See "Review Processes and Workflow" in the online help for Oracle Content Services for detailed information.

# **Automatic Workflows**

Oracle Content Services includes user-initiated and automatic workflows. Automatic workflows can be initiated upon the occurrence of events within Oracle Content Services. These workflows can be configured so that the event (such as a check in or copy) does not complete until the workflow is satisfied. They can also be started after the event completes, which provides functions such as user notification. Workflows can also invoke the Oracle Application Server Web Services APIs, which allow further custom automation of business processes and application functions.

# **Custom Workflows**

Note: Oracle BPEL Process Manager must be licensed separately.

Oracle BPEL Process Manager is used by Oracle Content Services to provide the capability to create custom flows that automate the processes that are unique to your organization.

Custom BPEL workflows can be defined in Oracle BPEL Process Manager, then registered for use in Oracle Content Services. Custom workflows are only available to the default Site in Oracle Content Services; additional Sites cannot use the custom workflows.

Oracle BPEL Process Manager provides a framework for easily designing, deploying, monitoring, and administering processes based on BPEL standards.

The Business Process Execution Language (BPEL) is an XML-based language for enabling task-sharing across multiple enterprises using a combination of Web services. BPEL is based on the XML Schema, simple object access protocol (SOAP), and Web services description language (WSDL). Using BPEL, users can design a business process that integrates a series of discrete services into an end-to-end process flow.

The Oracle BPEL Process Manager consists of:

- A Designer tool that runs in JDeveloper to graphically create the flows required for automating the various business process of an organization
- A highly scalable run-time server that is deployed in Oracle Application Server
- A management console for deploying, testing, and debugging BPEL flows running in the BPEL server
- A Worklist application for managing user tasks

See Oracle BPEL Process Manager Developer's Guide for more information about BPEL and Oracle BPEL Process Manager

# **Edit-in-Place**

Using Oracle Drive or Microsoft Web Folders, a user can open and edit an Oracle Content Services file and save changes directly back to Oracle Content Services. When a user opens a file from Oracle Drive or Microsoft Web Folders to edit, the file is automatically locked in Oracle Content Services. Any changes made to the file are automatically saved in Oracle Content Services. When the user closes the file, it is automatically unlocked in Oracle Content Services. Edit-in-place is available from the Content Services Web client when Oracle Drive is running.

See Using Protocol Servers to Access Oracle Content Services for more information about Oracle Drive and Microsoft Web Folders, and "Editing Files in Place" in the online help for Oracle Content Services for detailed information about the edit-in-place feature.

# Integrated Antivirus Solution

Oracle Content Services can integrate with Symantec Antivirus Scan Engine. When virus scanning is enabled, Oracle Content Services scans for viruses when a file is downloaded from Oracle Content Services (this includes opening the file in an application). Virus checking can also be invoked manually to scan files already in Oracle Content Services.

If a file contains a virus, the file is put into quarantine. While in quarantine, the document can be deleted or overwritten, but cannot be opened.

### Trash and Archive

Every Library has a Trash folder, located in the top-level folder of the Library. When users delete files and folders from a Library, the files and folders are moved to the Trash folder. These can then be deleted from the Trash folder manually.

See "About File Management" in the online help for Oracle Content Services for detailed information.

### **Records Management**

Records management is the systematic and comprehensive control of the creation, capture, maintenance, filing, use, and disposition of records.

Oracle Records Management is a records management application that ships with Oracle Content Services.

Record Administrators can perform the following:

- Define *File Plans*. A File Plan is a hierarchical set of subjects or business activities.
- Search and browse records.
- Define, classify, and manage records.

#### **Oracle Drive**

Oracle Drive is a desktop client for Oracle's WebDAV servers, such as Oracle Content Services and Oracle Portal. Oracle Drive allows you to access Oracle WebDAV files and file properties through a mapped drive in Windows Explorer, as well as from any Windows application's Open and Save As dialogs. You can also use Oracle Drive's offline and synchronization capabilities to manage files when you are disconnected from the network. Oracle Drive also allows you to back up the files on your hard disk to a server. When you reconnect to your network, Oracle Drive synchronizes all file changes between a local computer and the Oracle WebDAV server, ensuring that the contents of selected local folders and remote folders match.

See Using Protocol Servers to Access Oracle Content Services and the online help for Oracle Content Services for more information.

racle Drive	
Service 🔹 My Files 💌	Drive: D:
Username: marco.evans	☐ Use secure connection ✓ Work offline
	Connect
Help	Status monitor Close

Figure 4–1 Oracle Drive

Note: Oracle Drive is for Microsoft Windows operating systems only.

# The Oracle Content Services Web Client

Oracle Content Services includes the Oracle Content Services Web client, an interactive and rich Web interface that makes Oracle Content Services content easily accessible from any Web browser. Using the Dynamic HTML capabilities of Oracle UIX 3.0, this thin client provides users of Oracle Content Services with a user experience similar to thick client applications, employing a dynamic tree view, right-clicking, pull-down menus as well as drag and drop. In addition to its standard mode, the Oracle Content Services Web client can be launched in an accessible mode designed expressly for users of assistive technology such as JAWS.

			Pre	ferences   Hel	p   Sign (
• <u>F</u> ile   → <u>E</u> dit   → <u>V</u> iew   💕 Up	oload   📔 Copy 🎁 Paste   🗙 Delete	I		Find Files	
urrent Location /oracle/Users			•	Back   📀 For	ward 📴
= 🕒 oracle	Name	Size	Last Modified	Description	Status
🛨 🗄 🔀 Libraries	🔁 Users-A		5/7/05 10:29 PM		
🧏 🗉 🔂 Test	🔀 Users-B		5/7/05 10:30 PM		
🖃 📴 container	🔀 Users-C		5/27/05 6:27 PM		
🗏 🖃 🔂 contain1	🔀 Users-D		5/7/05 10:30 PM		
🖪 🛅 Users	🔀 Users-E		5/7/05 10:29 PM		
🗢 🗔 workspaces	🔀 Users-F		5/27/05 4:09 PM		
	🔀 Users-G		5/7/05 10:30 PM		
	🔀 Users-H		10/27/05 2:10 AM		
	🔀 Users-I		5/27/05 4:14 PM		
	🔀 Users-J		10/26/05 1:36 AM		
	🔀 Users-K		5/7/05 10:29 PM		
	🔀 Users-L		5/7/05 10:29 PM		
	🔀 Users-M		5/7/05 10:29 PM		
	🔀 Users-N		10/24/05 6:02 AM		
	🔀 Users-O		5/27/05 4:15 PM		
	🔀 Users-P		5/7/05 10:29 PM		
	🔀 Users-Q		6/10/05 9:22 PM		
	🔀 Users-R		10/8/05 11:27 AM		
▼ Folder Summary	🔀 Users-S		5/7/05 10:29 PM		
Folder Name: Users	🔀 Users-T		5/7/05 10:30 PM		
Access Roles:	🔁 Users-U		5/7/05 10:30 PM		
Container Viewer	🔁 Users-V		5/7/05 10:29 PM		
	🔁 🔀 Users-W		5/7/05 10:30 PM		
Auto versioning enabled	Provide State Stat		4/10/05 0:04 DM		

Figure 4–2 Oracle Content Services Web client

### Links

A link in Oracle Content Services is a navigational shortcut that points to a folder, file, file version, Library, or Container. Users can open, copy, move, and delete links, as long as the links are unlocked. Moving or overwriting the target item does not break the link.

A link inherits its security settings from the folder where it is created. Users cannot create versions of a link.

# **Oracle Records Management**

**Note:** The feature described in this section was added to Oracle Collaboration Suite in the Oracle Collaboration Suite Cumulative Patchset 10.1.2.3. If you are using a previous version or patchset of Oracle Collaboration Suite, the feature described is not available.

Oracle Records Management is a records management application that ships with Oracle Content Services. In order to use Oracle Records Management, you must be running Oracle Content Services. Through Oracle Records Management, administrators can set records management properties for any folder in which a user might store data. Some records management tasks, such as declaring records, are performed through Oracle Content Services. Other records management tasks, such as managing file plans, record series, record categories, and record folders, are performed through Oracle Records Management.

rent Location /Doc File Plan/Doc Seri	es 1	/Doc Category 1A					🕞 Up One Lev
🗄 📑 us		Name	Size	Last Modified	Description	Status	
E 🗄 123456789012345678901	:	💼 Doc Folder 101					
🖃 🚼 ACME File Plan		💼 Doc Folder 102					
🖃 置 Demo File Plan		ANNOUNCING_ 4_3 Oracle C	35.5 KB	4/3/06 3:34 PM			
🗉 📴 Demo Record Series							
🖃 置 Doc File Plan							
😑 📳 Doc Series 1							
🖃 📳 Doc Category 1A							
🖃 💼 Doc Folder 101							
🖃 📻 Doc Folder 102							
😑 📳 Doc Series 2							
E { DOC Category 2A							
🗉 💼 Doc Folder 201							
😑 💼 Doc Folder 202							
🖃 🚼 File / Plan							
🗉 📴 Record Series							
🖃 🚼 KdS Test							
🛨 🔡 IT Inventory & Plans 1							
∃ { Baily							
🗉 🐮 ORMA File Plan							
🗉 🛅 RMA Client testbed							
🗉 🐮 Research and Developmer	r						
😑 🐮 Test 101 File Plan							
🗉 📴 Test 101 Series							
الجزيرة 💾 ±							

Figure 4–3 Oracle Records Management Web client

# **Oracle Records Management Add-In for Outlook**

**Note:** The feature described in this section was added to Oracle Collaboration Suite in the Oracle Collaboration Suite Cumulative Patchset 10.1.2.3. If you are using a previous version or patchset of Oracle Collaboration Suite, the feature described is not available.

Oracle Records Management Add-In for Outlook is an add-in enabling Microsoft Outlook users to transform any Outlook message into a Record and then submit that Record to Oracle Content Services. Oracle Records Management Add-In for Outlook also enables you to manage records and organize templates from within Outlook by selecting an option from the Records Management menu, which is accessible from the Actions menu, the toolbar, or by right-clicking a message.

Subject		From	Date	Count
🖃 🖂 Account on stads32 for ORM	A	John Clark	Thu 2/16/2006	2
[1] 🖂 Entire message				
[2] ab Message without attach	ments			
otal records: 2				Options
otal records: 2				Options
otal records: 2 cord Details				Options
ecord Details				
	ORMA(Message	without at Detai	Is Templates	Options Reset
ecord Details	ORMA(Message	without at Detai	Is	
cord Details Name Account on stads32 for		without at Detai	Is Templates	
cord Details Name Account on stads32 for Field Name	Value	without at Detai	Is Templates	
Field Name Field Name Field Series Record Series Record Category	Value KdS Test EMC Demo	without at Detai	Is Templates	
ecord Details Name Account on stads32 for Field Name File Plan Record Series	Value KdS Test	without at Detai	Is Templates	
Field Name Field Name File Plan Record Series Record Category Record Folder Record Attributes	Value Kd5 Test EMC Demo EMC Folder Approver='Rec	cordMgmtBridge.Comm		
Field Name Field Name File Plan Record Series Record Category Record Folder	Value KdS Test EMC Demo EMC Folder	cordMgmtBridge.Comm		

Figure 4–4 Oracle Records Management Add-In for Outlook

# Using Protocol Servers to Access Oracle Content Services

Users can connect to Oracle Content Services using protocols appropriate to their platform. For example, Windows users can use Oracle Drive or connect using Web Folders and UNIX users can connect using FTP. Users on all platforms can connect using HTTP for Web browser-based access.

Oracle Content Services supports the following protocols:

- HTTP, the Hypertext Transfer Protocol, is used for Web browser-based access.
- FTP, the File Transfer Protocol, is used for file transfers across Wide Area Networks such as the Internet.

The FTP protocol sends unencrypted passwords over the network. For this reason, users must create an FTP password for greater security. See the Oracle Content Services chapter of *Oracle Collaboration Suite Security Guide* for more information about FTP passwords.

In addition to FTP, Secure FTP (FTPS) is supported. You can access Oracle Content Services using either implicit or explicit FTPS. Because FTPS does not send unencrypted passwords over the network, an FTP password is not necessary.

 WebDAV, Web-based Distributed Authoring and Versioning, is an HTTP-related protocol that is designed for Wide Area Networks such as the Internet. Currently, the most widespread WebDAV client is the Web Folders extension to Windows Explorer, also known as Network Places in Windows 2000/XP.

Oracle Drive provides users with SMB-like drive mapping capabilities, but uses WebDAV as the actual file protocol.

# Oracle Collaboration Suite 10g Discussions Concepts

This chapter discusses the concepts of Oracle Collaboration Suite 10*g* Discussions and contains the following sections:

- About Oracle Discussions
- The Oracle Discussions Web UI
- Related Documentation for Oracle Discussions

# **About Oracle Discussions**

Oracle Discussions is Oracle Collaboration Suite's online discussion forum for browsing message boards, posting messages and viewing responses. As a component of Oracle Collaboration Suite, Oracle Discussions leverages the proven and scalable foundation of Oracle Database 10g.

This section contains the following topics:

- Support for E-mail, Portal and Web Integration
- Storage and Security
- RSS Feeds
- Web Services

# Support for E-mail, Portal and Web Integration

Oracle Discussions tightly integrates with Oracle Mail so that users can use Discussions from within e-mail.

E-mail clients accessing the Oracle Mail IMAP Server can access the Discussions Boards as Shared Folders. This allows you to read board messages in your e-mail client and, with the Mail Participation feature, post new threads and replies.

#### E-mail enabling a forum:

With Oracle Discussions, a Forum can be e-mail enabled so that users can send an e-mail to the forum e-mail address and the contents of that e-mail will be automatically posted on the Forum.

#### Browse Discussions using an e-mail program:

Oracle Discussions stores categories and forums as shared IMAP folders in the e-mail repository. Similarly, postings are stored as messages. Because of this, popular e-mail

programs like Microsoft Outlook, Mozilla Thunderbird or the Oracle's Web Access client can be used to browse the postings on any forum by accessing the shared folder for that forum.

#### **Email Notifications**

Users can subscribe to forums and receive an automatic e-mail notification whenever there is a posting on the subscribed forum.

#### Portal and Web site Access

In addition to e-mail clients, Oracle Discussions can be made accessible through other applications like portals and Web sites. Users will be able to collaborate within the business context for increased personal productivity.

#### Storage and Security

All Discussions content is stored in the Oracle Database 10*g*, the leading database for manageability, performance, availability, scalability, and value. Users and Administrators can search and retrieve information from Discussions using powerful search technology. Discussions content can be secured at both the storage level and the access level. This is accomplished through e-mail access and public access settings as well as root category creation rights.

# **RSS Feeds**

Oracle Discussions provides RSS feeds to access and browse its boards and discussions. Desktop RSS readers can be used to browse boards and threads. RSS feeds can also be leveraged for basic application integration. Access to the RSS feeds is protected by HTTP Basic Authentication.

# Web Services

**Note:** The feature described in this section was added to Oracle Collaboration Suite in the Oracle Collaboration Suite Cumulative Patchset 10.1.2.2. If you are using a previous version or patchset of Oracle Collaboration Suite, the feature described is not available.

Oracle Discussions has Web Services for building custom applications and integrating Oracle Discussions functionality into existing applications.

The Oracle Discussions Web Services is a layer on top of Oracle Disussions SDK. It exposes operations supported by Oracle Discussions SDK as Web services. These operations have been categorized into 10 services.

For more information on web services for Oracle Discussions, see Oracle Discussions Java API Reference (Javadoc) and Oracle Discussions Application Developer's Guide.

# The Oracle Discussions Web UI

The Oracle Discussions Web UI is an intuitive Web-based application that enables users to participate in a running log of questions, responses, comments and opinions within the structure of categories, forums and topics.

#### Figure 5–1 Oracle Discussions Web UI

ORACLE Collaboration	Suite Discussions	Π	Discussions Administration
Discussions   My Discussions			
Search Favorites 💌 for	Go Advar	nced Search	You are logged in as: John.Clark
			Last Refresh: Apr 8, 2005 1:41 PM
My Discussions			Discussions Bar
Favorites <u>My Posts</u> Replies To M	l <u>y Posts</u>		E <sub>o</sub> Recent Messages
This page allows you to browse through your fa	vorite categories, forums, and	l topics.	Re: NewTopic NewTopic
=ilter By All	Go		
Select Favorites: (Remove From Favorites) (	Subscribe) (Unsubscribe)		
Select All Select None			Image: Popular Topics           NewTopic         [2]
Select Name 🛆	Forum	Last Post	(-,
Discussions PM Forum		Mar 31, 2005 10:36 PM by t	
Image:	Discussions PM Forum	Mar 31, 2005 10:35 PM by t	
🔲 🔒 🖏 <u>This is my first topic</u>	Discussions PM Forum	Mar 24, 2005 12:58 PM by t	
Favorites <u>My Posts Replies To M</u> Current Time Zone: (UTC-08:00) US Pacific Time	<u>Iy Posts</u>		

Discussions | Administration | Logout | Help

The Oracle Discussions Web UI has the following features:

#### My Discussions

Select My Discussions to show Favorites, My Posts and Replies to My Posts to quickly access topics that particularly interest you. Favorites show the categories, forums and messages that the user has bookmarked.

#### **Discussions Bar**

The Discussions Bar provides a snapshot view of Announcements, Favorites, Recent Messages and Popular Topics that will enable users to quickly navigate to any of these areas.

#### **Discussion View**

Users can view the topic and replies either as a flat view or threaded view.

#### Attachments

Users can attach relevant documents to their postings.

#### Search

Postings are automatically indexed so users can use keywords to quickly search all the postings that they have access to. Advanced Search allows users to search using keywords, author, message size, number of replies and date ranges.

# Related Documentation for Oracle Discussions

See "Managing Oracle Discussions" in Chapter 5 of Oracle Collaboration Suite Administrator's Guide for more about Oracle Discussions administration, configuration, and troubleshooting.

See Chapter 7, "Deploying Oracle Discussions" in Oracle Collaboration Suite Deployment *Guide* for information about Oracle Discussions deployment.

6

# Oracle Collaboration Suite 10g Mail Concepts

Oracle Collaboration Suite 10g Mail is a reliable, scalable, and secure messaging system that uses Oracle Database 10g to store and manage your organization's e-mail, voice mail and fax messages. Oracle Mail provides message delivery, browser-based clients, and administration utilities by taking advantage of the Oracle core competencies in providing access to, storing, and managing all types of information.

This chapter contains the following sections:

- Oracle Mail Features
- Oracle Mail Clients
- Related Documentation for Oracle Mail

# Oracle Mail Features

The Oracle Mail system can be customized based on how many messages need to be stored, how many users access the system under peak loads, and how many messages are sent and received over a period of time. The Oracle Mail Internet computing architecture enables administrators to support thousands of users on a single system, if necessary. Administrators have the option of creating a two-tier system with a single host supporting a few thousand users, or a three-tier system with protocol access servers separate from the message database supporting many thousands of users. This architecture enables administrators to add hardware to any tier, expanding the system to support a virtually unlimited number of users.

The following sections describe the key features of Oracle Mail:

- Simplified Administration
- Oracle 10g Database Message Store
- Open-Standards-Based Messaging
- Routing Control and Anti-Virus Features
- Server-Side Filters
- Archiving
- Integration with Other Applications

### Oracle 10g Database Message Store

Oracle Mail stores all messages in an Oracle 10g Database. This enables Oracle Mail users to access and manage all their messages from the interface of their choice, including a Web browser, phone and PDA. Using the Oracle Database also lets Oracle Mail offer data availability, data integrity, low recovery time, and fault-tolerance as well as multithreading, parallel processing, high availability support, and high performance.

#### Simplified Administration

Oracle Mail simplifies administration and management by integrating with Oracle Enterprise Manager 10*g*, enabling consolidated, Web-based management of the total Oracle environment as well as integration into existing system-monitoring infrastructures. Oracle Mail also supports multiple domains with delegated administration on the same system, enabling hosting.

Oracle Mail administrators can use Oracle Enterprise Manager 10g Grid Control for monitoring and tuning Oracle Mail processes. The following utilities for advanced administrative functionality are also provided with Oracle Mail.

#### Enhanced plug-in interface

Oracle Mail simplifies applying custom plug-ins to incoming and outgoing messages. This makes it easier for developers to apply their own functionality such as e-mail monitoring, anti-spam, and archiving to messages in transit.

#### Simplified Installation

By using default values and service discovery there are fewer installation steps.

#### **Delivery Status Notifications**

Delivery status notification messages are available in multiple languages.

#### **Open-Standards-Based Messaging**

Oracle Mail enables users to access messages with the standards-based messaging client of their choice. Messages can be accessed using any client compliant with IMAP4 or POP3. Oracle Mail provides directory services using Oracle's LDAP (Lightweight Directory Access Protocol) compliant Oracle Internet Directory.

#### Routing Control and Anti-Virus Features

Oracle Mail provides robust protection against virus and unwanted e-mail (spam). Administrators can configure Oracle Mail to reject a message based on specific information contained in the message header. For example, e-mails with specific words in the "Subject" field can be blocked. Additionally, administrators can define a list of inappropriate attachments in Oracle Mail, such as executable files, to prevent unwanted attachments from entering the messaging system.

# Server-Side Filters

Oracle Mail provides a wide range of server-side filters that enable certain actions to be taken at various events. A variety of built-in actions, such as move, delete, and forward can be used to quickly assemble complex filtering logic with optimized e-mail actions. Filters can be defined to cover a wide range of actions, such as delivery, copy, delete, and relay, enabling fine-grained control over a message's life span. In addition to built-in actions, server-side filters include a PL/SQL API, enabling end-users to write their own customized actions and conditions.

#### Archiving

Oracle Mail provides functionality to enable Oracle Mail administrators to save e-mail messages in an archive for later retrieval. Additionally, third-party vendors can provide end-users with archiving capabilities. Oracle Mail administrators can easily enable message archiving on a per user basis through the administration interface.

#### Integration with Other Applications

PL/SQL and Java programmers can create custom applications to integrate Oracle Mail with other applications. Oracle Mail APIs enable applications to directly manipulate stored messages as well as create outgoing messages that follow the MIME standard. Combined with server-side rules, large numbers of messages can be processed and managed by applications integrated with Oracle Mail.

See the Oracle Collaboration Suite Application Development Concepts chapter in this guide for more information about Oracle Mail APIs.

See Oracle Mail Application Developer's Guide for more information about developing for Oracle Mail.

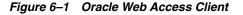
# **Oracle Mail Clients**

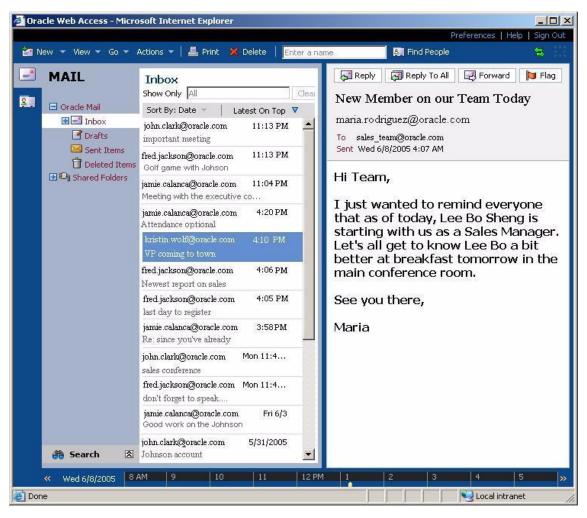
Oracle Mail includes the following three clients to meet your e-mail needs:

- Oracle Web Access Client
- Oracle Connector for Outlook
- Oracle WebMail
- Oracle Mozilla Extension

# **Oracle Web Access Client**

Oracle Mail features the Oracle Web Access client, a browser-based application that brings together user-friendly design with a rich feature set to offer a desktop-like experience. The user interface incorporates Dynamic-HTML technology, enabling ease of use through desktop-like interactions. The Oracle Web Access client supports standard Web browsers, including Internet Explorer, and Mozilla Firefox.





Key features of the Web Access client:

- Drag-and-drop: Users can move items as they wish with convenient drag and drop functionality.
- Quick sorting and search: Mail searching is made easy by entering just a few letters of a person's name or a subject title to display all relevant entries.
- Calendar integration: Users can launch the Oracle Calendar Web client from any time slot in the Web Access client TimeBar; clicking on an empty slot in the time bar brings up a new meeting request page.
- Contacts: Access to personal address books and corporate directory look-up, including an organizational chart and daily view of another user's agenda.

### **Oracle Connector for Outlook**

Oracle Connector for Outlook extends the functionality of Microsoft Outlook, providing Oracle Collaboration Suite users with a familiar and unified environment for their calendaring and e-mail tasks.

#### **Oracle Connector for Outlook 10.1.3**

The latest release of Oracle Connector for Outlook, version 10.1.3, provides you with new features and improvements over the previous release. The architecture of Oracle Connector for Outlook 10.1.3 has been redesigned to provide Outlook users with:

- **POP Server support:** You can now use Oracle Connector for Outlook with both IMAP and POP mail servers.
- Multi-threading: The new architecture of Oracle Connector for Outlook enables you to continue to read and send e-mails while network-intensive operations proceed in the background.
- Increased responsiveness: This new release of Oracle Connector for Outlook retains more user responsiveness under poor networking conditions, such as WAN.

For a comprehensive list of new features and functionality in Oracle Connector for Outlook 10.1.3, see the "What's new" topic under "Getting started" in the Oracle Connector for Outlook online help.

For more information about Oracle Connector for Outlook, see Oracle Collaboration Suite 10g Calendar Concepts chapter in this guide and "Deploying Oracle Calendar" in Chapter 5 of Oracle Collaboration Suite Deployment Guide.

### Oracle WebMail

Oracle WebMail provides Internet access to Oracle Mail through a standard Web browser. Browser-based clients provide all of the advantages of internet computing: increased reliability because no dedicated client is needed; decreased support and administration costs due to the system being maintained in a professional data center; and increased message access because there are no local message storage requirements. Users can access and manage all aspects of their Oracle Mail account from Oracle WebMail.

Oracle WebMail also supports spell checking in several languages, multilingual character sets, and the Read Receipt feature, which enables users to send read receipt requests to track when their e-mails have been read by recipients. These features are also available in the Oracle Web Access client.

#### Figure 6–2 Oracle WebMail

OR/	ACLE'	Collabora	tion Suite Mail		Preferences Logo	out <u>Help</u>
Messa	ges   Folder	s   Mailing Lis	ts			8 5
Search	Sent Items	💌 fo			Go <u>Advanced</u> <u>Search</u> Jo	You are logged in as: ohn Clark
All Folders	> <u>Sent Item</u>	<u>s</u> >				
🗖 Ser	nt Items					
View Fold	ler Sent Iter	ns 💌 Go	)	Get Ma	il) (Compact) (New I	Message
All	Messages	E-Mail Vo	ice Mail Faxes			
Delete	Undelete	(Mark Unread	) Sent Items 💌 🤇	Move)		
<u>Select Al</u>	<u>Select None</u>	3				
Select	From		Subject		Date ∇	Size
Γ	🛛 🖂 john.clar	k@oracle.com	Progress Report	295	Jun 3, 2005 3:22 AM	744 b
	🖂 john.clar	k@oracle.com	New Membership	IS SIG	May 31, 2005 11:42 AM	731 b
Γ	🨡 john.clar	k@oracle.com	Important Meeting	494	May 31, 2005 11:28 AM	3.57 Кb
All	Messages	E-Mail Vo	ice Mail Faxes			
Current tim	e zone: (UTC-05:	00) US Eastern Tin	ie	Get Ma	il) (Compact) (New	Message
		<u>Mail</u>   Di	rectory   <u>Preferences</u>	Logout	<u>Help</u>	

# **Oracle Mozilla Extension**

Oracle Mozilla Extension (OMX) is a client-side integration plug-in between Mozilla Thunderbird and the Oracle Calendar desktop client. The OMX plug-in provides an integrated mail and calendaring experience for Oracle Collaboration Suite users. The Oracle Mozilla Extension enables you to launch the Oracle Calendar desktop client from Thunderbird, as well as create Tasks and Meetings. Additionally, while using Thunderbird, you can contextually select an e-mail and open a single user's agenda, or multiple users' agendas in the Oracle Calendar desktop client.

The Oracle Mozilla Extension also provides Oracle Collaboration Suite users with integration with Oracle Real-Time Collaboration. While using Mozilla Thunderbird, you can start an Oracle Collaboration Suite Web Conference based on an e-mail's sender or recipient.

# **Related Documentation for Oracle Mail**

See *Oracle Mail Administrator's Guide* for more information about Oracle Mail administration, configuration, and troubleshooting.

See Chapter 8, "Deploying Oracle Mail" in *Oracle Collaboration Suite Deployment Guide* for more information about Oracle Mail deployment.

See *Oracle Mail Application Developer's Guide* for more information about developing for Oracle Mail.

# Oracle Collaboration Suite 10g Mobile Collaboration Concepts

Oracle Collaboration Suite 10g Mobile Collaboration provides users of Oracle Collaboration Suite with wireless access to e-mail, voice mail, calendar data, contacts, tasks, files and corporate directories. With Oracle Mobile Collaboration, you can use a mobile phone or other wireless device for tasks like receiving and answering e-mail, sending a white paper to a colleague, or looking up the phone numbers of other employees in a corporate directory.

Oracle Mobile Collaboration provides the mobile and voice access to such browser-based applications as Oracle Calendar, Oracle Mail and Oracle Content Services through the following services:

- Oracle Mobile Push Mail
- Oracle Mobile Data Sync
- Oracle Mobile Access
- Oracle Device Management
- Related Documentation for Oracle Mobile Collaboration

# **Oracle Mobile Push Mail**

Oracle Mobile Push Mail is a Push IMAP (P-IMAP) solution that provides powerful standards-based real-time access to e-mail. "Always on" push mail delivers messages to devices as they arrive, without a user's intervention. Users can decide which messages are delivered; all of them, or just the ones that satisfy specific criteria.

Because the user's device stores the received e-mail, users can read and compose e-mail without a connection. Oracle Mobile also delivers cradle-free two-way synchronization of messages, ensuring that any changes on the mobile device, such as read e-mails or deleted messages, are wirelessly synchronized with the server and vice versa.

# **Oracle Mobile Data Sync**

Oracle Mobile Data Sync delivers remote synchronization of data stored in Oracle Collaboration Suite, such as Oracle Calendar events, tasks and contacts, with any OMA-DS-enabled (formerly SyncML) device.

For more on Oracle Mobile Data Sync, see the Oracle Collaboration Suite 10g Calendar Concepts chapter in this guide.

# **Oracle Mobile Access**

Oracle Mobile Access is composed of four options for connecting wirelessly to your Oracle Collaboration Suite data.

- Oracle Mobile Text Access
- Oracle Mobile Browser Access
- Oracle Mobile Voice Access
- Oracle Mobile Notifications

# **Oracle Mobile Text Access**

Oracle Mobile Text Access allows you to access Oracle Collaboration Suite through Short Message Service (SMS) messages. You can send simple SMS commands to retrieve your appointments for the day, modify or cancel a meeting, look up employee information in a corporate directory or personal address book, or browse a catalog of files to select a file to fax or send by e-mail.

# **Oracle Mobile Browser Access**

Oracle Mobile Browser Access enables access to corporate collaboration data over any wireless network from mobile devices that support browsers for such markup languages as HTML, XHTML, WML, and HDML. Oracle Mobile Browser Access communicates with all content sources, defined in the Identity Management service registry, to format and render the content based on the device type (user-agent).

# **Oracle Mobile Voice Access**

Oracle Mobile Voice Access allows you to use any type of phone (wired or wireless) to send, receive and reply to e-mail, manage appointments, call a contact, or receive notifications regarding important messages or meetings. You can access Oracle Collaboration Suite components such as Oracle Mail, Oracle Content Services and Oracle Calendar by calling a gateway from a phone and interacting with a voice-based interface. The Oracle Collaboration Suite voice-enabled applications respond to both voice and touch-tone commands, and run on any Oracle-supported VoiceXML gateway with speaker-independent speech recognition.

# **Oracle Mobile Notifications**

Oracle Mobile Notifications enables users of Oracle Collaboration Suite to receive notifications of their appointments and tasks on any mobile device. For example, a user can set preferences to receive alerts for email, voice mail and calendar for whatever they think is critical; a calendar reminder for meetings, an alert for urgent e-mails or e-mails that originate from their manager.

# **Oracle Device Management**

Oracle Device Management is a set of self-service tools that lets users configure and maintain their own mobile devices over-the-air.

The use of these centrally-managed tools increases the accuracy of the settings over traditional user-based methods and reduces costs related to helpdesk requests from frustrated users.

For example, a user with a new phone might not know how to set it up. This user could go to the Oracle Mobile Collaboration preferences page, select their new phone from a list and select the capabilities available on the device that they want to use. By clicking the **Configure** button on the Web site, the required clients are downloaded to the device and the settings are provisioned.

Also, if a user loses their device or it is stolen, they can go to the Oracle Mobile Collaboration Web site and delete the devices profile. This will automatically deactivate all access points for that device and wipe out the data stored on it.

# **Related Documentation for Oracle Mobile Collaboration**

See Chapter 9, "Deploying Oracle Mobile Collaboration" in *Oracle Collaboration Suite Deployment Guide* for information about Oracle Mobile Collaboration deployment.

See *Oracle Mobile Collaboration Administrator's Guide* for more information about Oracle Mobile Collaboration system requirements, installation instructions, frequently asked questions and troubleshooting information.

See the **Oracle Mobile Data Sync Troubleshooting and FAQs Web site** at http://www.oracle.com/technology/products/cs/user\_info/omobile\_ collaboration/mobile\_data\_sync\_index.html for more information Oracle Mobile Data Sync and specific handheld devices.

# Oracle Collaboration Suite 10g Real-Time Collaboration Concepts

Oracle Collaboration Suite 10g Real-Time Collaboration is a secure, presence-aware, integrated platform designed to meet all the real-time collaboration needs of an enterprise. With its Web Conferencing, Instant Messaging, Chat Conferencing, and Voice over IP features, Oracle Real-Time Collaboration lets individuals and groups meet, communicate, and collaborate in a seamless and unified manner.

Oracle Real-Time Collaboration features can be enabled throughout Oracle Collaboration Suite. For example, Oracle Calendar meetings can be specified as Web conferences, automatically scheduling the Web conference in the Oracle Real-Time Collaboration Web client. Users can enter the conference directly through the Oracle Calendar invitation. Oracle Mail can display a contact's current availability (presence) as set by that contact in Oracle Messenger. Users of Oracle Mail can start instant messaging sessions with available contacts directly from Oracle Mail.

This chapter provides an overview of the Oracle Real-Time Collaboration product and features and contains the following sections.

- What Is Real-Time Collaboration?
- Real-Time Collaboration Sites

# What Is Real-Time Collaboration?

Oracle Real-Time Collaboration consists of client and server applications that let you identify a user's availability for any Oracle Collaboration Suite task, create and participate in online conferences, and participate in chat sessions with one or more users. Any users in your company's Oracle Internet Directory or other LDAP system can use Oracle Real-Time Collaboration features.

You can set your current availability or *presence* through Oracle Messenger, showing whether you are available, away, or should not be disturbed. That availability is visible to other users either through their Oracle Messenger window or, if enabled, through their Oracle Mail contacts list.

Oracle Messenger lets you hold real-time instant messaging or "chat" sessions with individual users or groups. In addition, two Oracle Messenger users can hold a full-duplex voice chat. You can also use integration services to enable users outside your company security system (firewall) to send chat messages to specific individuals in your company, for example, to let end-users chat with support engineers.

You can hold Web conferences with others both within and outside the company's firewall. You can schedule Web conferences either through Oracle Real-Time Collaboration Web client, or through Oracle Calendar. You can also invite others to a

Web conference from an Oracle Messenger chat session. Attendees can enter a conference directly from an e-mailed invitation sent by either of the scheduling applications, or directly from a Oracle Real-Time Collaboration chat session.

Oracle Real-Time Collaboration provides audio services that let you:

- Broadcast a Web conference host's voice from a telephone that is connected to an external phone conference service, to Oracle Web Conferencing attendees.
- Broadcast a Web conference host's voice (using Voice over IP) from a PC microphone to listen-only Oracle Web Conferencing attendees.
- Start a full-duplex voice chat between two Oracle Web Conferencing attendees using PC speakers and microphones when there are only two attendees present.
- Play back a Web conference recording that includes the conference audio.
- Start a full-duplex voice chat between two Oracle Messenger users, within a company intranet.

From a user's perspective, there are four main interfaces to the Oracle Real-Time Collaboration system, described in the following sections.

- The Oracle Real-Time Collaboration Web Client
- The Web Conferencing Console
- Oracle Messenger Console
- Oracle Real-Time Collaboration Add-in for Microsoft Office

### The Oracle Real-Time Collaboration Web Client

The Oracle Real-Time Collaboration Web client is a series of pages displayed in a Web browser that lets users download the Oracle Real-Time Collaboration clients for conferencing or instant messaging, schedule or join conferences, view archived files of past conferences or instant messages, and identify materials to be shared during conferences.

**Note:** If you enable Web conferencing from Oracle Calendar, users can use Oracle Calendar as an alternative method for scheduling Web conferences.

System administrators can also use the Oracle Real-Time Collaboration Web client pages to monitor the status of the system and review statistics about conferences and chat sessions.

Conference Title       Host Name       Date and Time A       Site       Update       Delete       Conference Status       Join Conference         Product Review       john.clark       26-Apr-2005 6:00 PM       RTC       P       Not Started       iii       Join Conference         Weekly Meeting       john.clark       29-Apr-2005 3:00 PM       RTC       P       Not Started       iii       Indicates required field         Demo       john.clark       25-May-2005 6:00 PM       RTC       P       Not Started       iii       Conference ID:       Conference ID:       Conference Key:       Join Conference Key:       Join Conference Key:       Join Conference Rey:       Join Conference Rey:       Join Conference Rey:       Join Conference Rey:       Conference Rey:       Conference Rey:       Conference Rey:       Join Conference Rey:       Join Conference Rey:       Conference Rey:       Join Conference Rey:       Conference Rey:       Join Conference Rey:       Join Conference Rey:       Conference Rey:       Join Conference Rey:       Rey			Progress   Scheduled Co	mereni	ies   N	ew User			
Conference Title       Host Name       Date and Time △       Site       Update       Delete       Conference       Join Conference         Product Review       john.clark       26-Apr-2005 6:00 PM       RTC	Upcoming conference Filter by: Conference	ces that are hosted l	Go	ed or ei	nrolled ta	o attend.			Conference Title:
Weekly Meeting       john.clark       29-Apr-2005 3:00 PM       RTC       RTC </th <th></th> <th></th> <th></th> <th>Site</th> <th>Update</th> <th>Delete</th> <th>e Conference Status</th> <th>Join Conference</th> <th>Start Conference</th>				Site	Update	Delete	e Conference Status	Join Conference	Start Conference
Weekly Meeting       john.clark       29-Apr-2005 3:00 PM       RTC       RTC </td <td>Product Review</td> <td>john.clark</td> <td>26-Apr-2005 6:00 PM</td> <td>RTC</td> <td>0</td> <td>8</td> <td>Not Started</td> <td>17</td> <td>Join Conference</td>	Product Review	john.clark	26-Apr-2005 6:00 PM	RTC	0	8	Not Started	17	Join Conference
Demo john.clark 25-May-2005 6:00 PM RTC 🖉 🔐 Not Started 👬 Conference ID: Conference ID: Join Conference Key: Join Conference Key: Download RTC Messer	Weekly Meeting	john.clark	29-Apr-2005 3:00 PM	RTC	0	8	Not Started	17.	
Download RTC Messe	<u>Demo</u>	john.clark	25-May-2005 6:00 PM	RTC	0		Not Started	17.	* Conference ID:
Integration Services     Application Demo     Conference Demo									Download RTC Messenger     Download RTC Office Addin     Integration Services     Application Demo

Figure 8–1 Real-Time Collaboration Web Client: System Administrator's View

# The Web Conferencing Console

The Web Conferencing console is a Windows client that lets users hold Web conferences. The console automatically downloads when a user starts or joins a Web conference.

The console lets users share their desktops and applications with others and use a virtual *whiteboard* with software drawing tools. During a conference, users can stream voice data from any telephone or teleconference system, or through each attendee's PC speakers. A conference host can send attendees polls and display poll results in real-time, and hold live chat sessions with all or selected attendees. A host can also authorize presenting privileges for other users, let users interact with the host's desktop, or designate another person as host. All conferences can be recorded, including synchronizing any streaming voice data with onscreen data collaboration.

Figure 8–2 Web Conferencing Console

Conference ID: 101162	Share Nothing	emp0_0_0@ 💌 🗩 🌉 🔮 🚸 📰	2 00 <b>? _ ×</b>
Network Connection	emp0_0_0@oracle.com LAST1: No desktop areas shared		Poll Preferences Conference Details Help
Place your mouse over an icon to see extended tip text.			

### Oracle Messenger Console

The Oracle Messenger console is a Windows client that users download from the Oracle Real-Time Collaboration Web client pages described previously. Users can set a message showing their own availability, and view the availability of any contacts they have chosen from the list of users you authorized through your company's Oracle Internet Directory or other LDAP directory.

Users can start a chat session from the Oracle Messenger console or from the Oracle Mail contact list (if enabled). They can also hold voice chat sessions with a single individual. Users can invite other users to participate in a group chat session, or escalate that chat session to a Web conference directly from the chat window. They can also broadcast chat messages to multiple users.

Users can send and receive files during chat sessions with others within the company intranet (for security reasons, this feature is not available outside the company firewall). All chat sessions are automatically recorded and users and administrators

can view the chat archive files from the Oracle Messenger console or the Oracle Real-Time Collaboration Web client.

Figure 8–3 Oracle Messenger Console

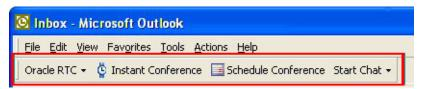
🐝 Oracle RTC Messenger 🛛 🗖 🔀
File View Actions Tools Help
ି ବି ଅଧି
💑 Add 🤗 Find 💏 Chat
🚰 Contacts for kate.wong
PM Team (7/10)
▶ Pubs (10/12)
QA and Build Team (5/7)
▶ R&D (8/16)
Mgmt (0/1)
Training (0/3)
Unfiled (3/3)
Status: 🁌 🤝 Available
ORACLE'
Real-Time Collaboration Collaboration Suite

# **Oracle Real-Time Collaboration Add-in for Microsoft Office**

The Oracle Real-Time Collaboration Add-in for Microsoft Office is a toolbar that users download and install from the Real-Time Collaboration New User page. Installing the add-in adds the RTC toolbar to the top of any Microsoft Office document.

The RTC Add-in toolbar lets users schedule Web conferences, start instant conferences, and join conferences directly from Microsoft Office applications. The RTC toolbar also lets users see their Oracle Messenger online contacts and start a chat session from a Microsoft Office application. Users must be signed in to Oracle Messenger in order to start a chat session from Microsoft Office.

Figure 8–4 Oracle Real-Time Collaboration Add-in for Microsoft Office



# **Real-Time Collaboration Sites**

Oracle Real-Time Collaboration lets users create individual *sites* for different lines of business (for example, sales and support) and customize system, application, and conference properties for those sites. Many of the features previously described for Web conferencing or messaging can be customized for these sites. Users can also be assigned specific administrative or end-user privileges for a particular site.

# Oracle Collaboration Suite 10g Search Concepts

This chapter contains the following sections:

- Overview of Oracle Collaboration Suite Search
- Related Documentation for Oracle Collaboration Suite Search

# Overview of Oracle Collaboration Suite Search

Oracle Collaboration Suite 10g Search is Oracle Collaboration Suite's cross-application search tool. Oracle Collaboration Suite Search uses the Oracle Ultra Search framework for conducting searches of Oracle Content Services, Oracle Mail, Oracle Calendar, and an Oracle Ultra Search Web crawler instance, combining the results into a single set. The searches of Oracle Content Services, Oracle Mail, and Oracle Calendar are managed through a set of indexes created by searchlets.

These searchlets regularly update their respective indexes, allowing Oracle Collaboration Suite Search to produce combined results quickly. Users can perform searches which will check all of this indexed content to present a combined set of results. Users can also specify which source or sources they wish to search.

You can administer Oracle Collaboration Suite Search by using the Oracle Ultra Search administration page, which is available to you when you log in to the Oracle Ultra Search Web application with administration privileges. You can configure the application searchlets individually to create indexes of the following:

- Oracle Content Services: Contents of files that are in public folders and your shared folders
- Oracle Mail: Subjects and, if so configured, body text of your e-mail messages
- Oracle Calendar: Titles and locations of your meetings, as well as titles of your tasks, daily notes and day events
- Oracle Web pages: Titles, authors, subjects and descriptions of HMTL pages that are accessible by Oracle Ultra Search



ORACLE' Collaboration Su	ite Search	Logo	out <u>Help</u>
Search invitation	Go		
🗹 Mail 🔽 Calendar 🔲 Files 🔽	Web You are logged in	n as John Clark	
Results			
Mail [3] <u>Calendar [2]</u> Web [1]			
Subject	From	Received	Size
Web conference invitation : Executive meeting	kate.wona@oracle.com	5/31/05 11:25 AM	18.8Kb
🖂 Web conference invitation : Director's Address 👘	jamie.calenca@oracle.com	5/31/05 11:25 AM	25.6Kb
Web conference invitation : Convention	kate.wond@oracle.com	5/31/05 11:30 AM	16.3Kb
Mail [3] Calendar [2] Web [1]			
Log Copyright © 2005, Oracle. All rights reserved.	gout   <u>Help</u>		

# **Related Documentation for Oracle Collaboration Suite Search**

See Chapter 11, "Deploying Oracle Collaboration Suite Search " in *Oracle Collaboration Suite Deployment Guide* for information about Oracle Collaboration Suite Search deployment.

# Oracle Collaboration Suite 10*g* Voicemail & Fax Concepts

Oracle Collaboration Suite 10g Voicemail & Fax 10g is a standards-based voice mail system that integrates tightly with other Oracle Collaboration Suite components, providing a centralized message and retrieval store for voice mail and faxes, as well as telephone processing, message delivery, browser-based clients, and administration utilities.

Oracle Voicemail & Fax provides access to voice mail through multiple channels including telephones, standards-based e-mail clients (either IMAP4 or POP3), and the Web. Oracle Voicemail & Fax stores messages in industry standard formats (.wav for voice mail and.tif for fax), so the choice of audio players and image viewing applications is left to end-users. The use of standard formats provides end-users with greater flexibility in accessing messages from any computer system and forwarding them to anyone with e-mail access.

This chapter contains the following sections:

- Oracle Voicemail & Fax Features
- Oracle Voicemail & Fax End User Benefits
- Related Documentation for Oracle Voicemail & Fax

# **Oracle Voicemail & Fax Features**

The following sections describe the key features of Oracle Voicemail & Fax:

- Unified Message Store
- Voice Over IP Deployment Flexibility
- Adherence to Industry Standards
- Fax Capabilities
- Wireless Notifications
- Voice Interface
- Centralized Management
- Development Tools
- Simplified Administration

## **Unified Message Store**

Oracle Voicemail & Fax uses the Oracle Mail message store (which is the Oracle Collaboration Suite database), for storage of voice mail and fax messages. The Oracle Collaboration Suite database provides the storage and common access methods for e-mail, voice mail, and fax messages in standard MIME format within the same repository. Using the Oracle Collaboration Suite Database as the base, all messages (including voice mails) are available through standard IMAP4 or POP3 e-mail clients.

### Voice Over IP Deployment Flexibility

Oracle Voicemail & Fax provides additional deployment flexibility by allowing all voice mail applications to be consolidated in one place. A centralized, SIP-based Voicemail & Fax Server supports one or more Voice Over IP (VoIP) gateways connected to legacy PBX systems. Distributed telephony card-based deployments are supported as well.

### Adherence to Industry Standards

Oracle Voicemail & Fax telephone applications are built on the Enterprise Computer Telephony Forum (ECTF) standards. These standards define the infrastructure needed to build and support platform-independent CT applications and enable Oracle Voicemail & Fax applications to easily integrate with a variety of enterprise and carrier class switches.

#### **Fax Capabilities**

Oracle Voicemail & Fax provides users with inbound fax capabilities. Faxes sent to an Oracle Collaboration Suite user's phone number are delivered directly into the user's inbox. Faxes are stored as MIME compliant .tif attachments that can be viewed, printed or forwarded to any e-mail address using standards-based desktop or Web clients.

## **Wireless Notifications**

In conjunction with Oracle Mobile Collaboration and Oracle Mail, Oracle Voicemail & Fax can send e-mail notifications to other e-mail accounts and wireless devices enabled for e-mail. Oracle Collaboration Suite also includes direct one-way and two-way communication with a number of popular SMS systems and pager networks.

#### **Voice Interface**

Oracle Voicemail & Fax provides a basic dual tone multi-frequency (DTMF) voice-mail interface and the ability to change user preferences through the telephone interface. Since Oracle Voicemail & Fax uses a single message store, actions taken on a message or changes made to account preferences through the voice channel are visible through all channels.

## **Centralized Management**

Oracle Voicemail & Fax administration is integrated into Oracle Enterprise Manager, allowing consolidated management of the entire Oracle environment, providing support for integration into systems-monitoring infrastructure. Oracle Voicemail & Fax supports multiple domains in the same system and allows for central or distributed administration in a hosted environment.

#### **Development Tools**

A comprehensive set of PL/SQL and Java APIs are provided to integrate Oracle Mail and Oracle Voicemail & Fax with other core eBusiness infrastructures. These APIs provide the ability to read, retrieve, copy, and move messages. A complete set of server-side rules and filters allows end-users and administrators to execute actions on voice mail messages with defined characteristics (for example, "notify me when a voice mail from my spouse has been received").

#### Simplified Administration

Oracle Voicemail & Fax provides an at-a-glance status of all voice mail systems with drill-down capabilities, allowing administrators to quickly diagnose and resolve issues. Oracle Voicemail & Fax provides over one hundred and fifty metrics and allows administrators to create additional metrics based on their specific requirements. Alerts and associated warning levels can be set for each metric.

An administrator can quickly determine the behavior and status of each process as well as stop, start, and reload all processes associated with the system or an individual site.

# **Oracle Voicemail & Fax End User Benefits**

Oracle Voicemail & Fax provides voice mail and directory features to end-users with the added benefit of integrated unified messaging.

#### Forward Voice mails to Personal Address Book Aliases

Oracle Voicemail & Fax makes personal address book contacts available for addressing through the voice menu. These address book listings can contain any e-mail address.

#### **Distribution List Support**

Oracle Voicemail & Fax allows users to address messages to personal distribution lists containing both phone numbers and e-mail addresses. Recipients can be Oracle Collaboration Suite users (email only, e-mail and voice mail, or voice mail only) or external e-mail addresses.

#### Message Listen Controls

Oracle Voicemail & Fax users can speed up, slow down, skip back, skip forward and pause while listening to voice mail messages using phone keys.

#### Web-based Preference Management

Oracle Voicemail & Fax users can manage their voice preferences via the Oracle Collaboration Suite Web client or Oracle Connector for Outlook. This includes choosing the distribution lists accessible to the voice menu, voice menu language choice, dial-out extension, voice mail password, and active greeting.

#### **Reduced Message Access Time**

Using a single, unified messaging system means a user's content is stored and organized in the same location. This unification reduces a user's daily message access time.

#### **Simplified Fax Delivery**

Having faxes delivered directly to their inboxes means users do not have to make that extra trip to the fax machine while simultaneously providing them with a greater level of privacy.

# **Related Documentation for Oracle Voicemail & Fax**

See *Oracle Voicemail & Fax Administrator's Guide* for information about Oracle Voicemail & Fax system requirements, installation instructions, frequently asked questions and troubleshooting information.

See Chapter 12, "Deploying Oracle Voicemail & Fax" in *Oracle Collaboration Suite Deployment Guide* for information about Oracle Voicemail & Fax deployment.

# 11

# Oracle Collaboration Suite 10g Workspaces Concepts

This chapter contains the following sections:

- About Oracle Workspaces
- Web Services
- Re-use of Oracle Collaboration Suite Data
- The Oracle Workspaces Web UI
- Related Documentation for Oracle Workspaces

# About Oracle Workspaces

Oracle Collaboration Suite 10g Workspaces is an online component of Oracle Collaboration Suite that provides users with comprehensive tools for organizing and managing documents, people, meetings, tasks and discussions.

By assembling the relevant content for a project, workspace members have a powerful framework for organizing their collaborative efforts.

In addition, workspace administration is user-driven with minimal involvement by the global system administrator. Essentially, a workspace creator becomes the workspace administrator, enabling him to manage all workspace configuration issues such as membership and resource configuration. A user can create a workspace, add members with the appropriate roles, connect to all required resources and start collaborating without the need for intervention by a system administrator.

# Web Services

**Note:** The feature described in this section was added to Oracle Collaboration Suite in the Oracle Collaboration Suite Cumulative Patchset 10.1.2.2. If you are using a previous version or patchset of Oracle Collaboration Suite, the feature described is not available.

Oracle Workspaces now has Web Services for building custom applications and integrating Oracle Workspaces functionality into existing applications.

The Oracle Workspaces Web Services is a layer on top of Oracle Workspaces SDK. It exposes operations supported by Oracle Workspaces SDK as Web services. These operations have been categorized inton 15 services.

For more information on web services for Oracle Workspaces, see *Oracle Workspaces Java API Reference* (Javadoc) and *Oracle Workspaces Application Developer's Guide*.

# **Re-use of Oracle Collaboration Suite Data**

Oracle Workspaces enables users to manage content in their native services, thus leveraging the capabilities of the Oracle Collaboration Suite Applications. For example, documents stored in Oracle Content Services are manipulated where they reside. This enables Oracle Workspaces users to edit and manage content without duplicating it unnecessarily. This also allows Oracle Workspaces to benefit from Oracle Content Services features like auto-versioning, default attribution, and policies for documents.

# The Oracle Workspaces Web UI

The Oracle Workspaces Web UI enables users to:

- Share, organize and collaborate on documents in a secure environment.
- Communicate easily and securely in a number of different ways: scheduling meetings, discussion forums and e-mail messages.
- Manage complex projects using hierarchical workspace containers.
- Collaborate in real time through Web conferencing and instant messaging.
- Track the timeline and progress of a project using the workspace calendar and task list.
- Manage content access via workspace roles.
- Extended access through familiar desktop tools.

Figure 11–1	Oracle	Workspaces	Web UI
-------------	--------	------------	--------

Meetings	<u>My Workspaces</u> > <u>Meetina</u> s >			You are logge	d in as: John Clark Your role is 'Administ
rch	Overview				
T Ch	Library Activity			Settings	Announcements
<u> </u> <u> </u>	Name	Parent Folder	Last Modified 🗸	Last Modified By	<u>Virus update available</u>
verview	Minutes.eml 🔅	Library	6/10/05 4:17 PM	Maria Rodriguez	
<u>rary</u>	report.ppt 🔅	Library	6/10/05 4:16 PM	John Clark	My Pending Tasks
<u>etings</u>	maria.doc 🗯	Library	6/10/05 4:16 PM	Barry Wong	• 🕴 <u>6/10/05, John Clark</u>
<u>sks</u>					Bring the scanner to the
nouncements	Discussions Activity	In	Land Randler der	and sandtend mark	Call Barry about the report
<u>cussions</u> iox	Name There has been no activity in the workspace in the past 7 days.	Forum	Last Modified ⊽	Last Modified By	My Upcoming Meetings
<u>ews</u>					• 6/13/05 9:00 AM
embers ohn Clark 🖂 👶					Meeting with Maria

Copyright © 2005 Oracle. All rights reserved.

# **Related Documentation for Oracle Workspaces**

See "Managing Oracle Workspaces" in Chapter 5 of *Oracle Collaboration Suite Administrator's Guide* for more about Oracle Workspaces administration, configuration, and troubleshooting.

See Chapter 13, "Deploying Oracle Workspaces" in *Oracle Collaboration Suite Deployment Guide* for information about Oracle Workspaces deployment.

See the Oracle Workspaces online help for information on using the Oracle Workspaces Web UI.

# Part III

# Oracle Collaboration Suite Management and Development

Part III of this guide contains the following chapters:

- Chapter 12, "Oracle Collaboration Suite Management Concepts"
- Chapter 13, "Oracle Collaboration Suite Application Development Concepts"

# Oracle Collaboration Suite Management Concepts

Since Oracle Collaboration Suite is a robust product, it makes sense that it is equipped with robust management functionality. Oracle Collaboration Suite provides three Web interfaces for managing your Oracle Collaboration Suite installation. These three controls are known collectively as Oracle Enterprise Manager 10g.

Enterprise Manager uses a Web-based architecture which is robust, reliable, globally scalable, and easy to deploy and operate. Oracle Collaboration Suite administrators can perform all necessary management tasks, including real-time use and performance monitoring, configuration, and control operations such as starting and stopping processes. Enterprise Manager offers the option of cooperative management since it makes Oracle Collaboration Suite accessible from anywhere, using a standard Web browser.

# Oracle Enterprise Manager 10*g* Application Server Control Console for Collaboration Suite Concepts

Oracle Enterprise Manager 10g Application Server Control Console for Collaboration Suite is an extension of Application Server Control that enables you to locally monitor and manage Oracle Collaboration Suite Applications tier components: Oracle Calendar, Oracle Discussions, Oracle Mail, Oracle Content Services, Oracle Real-time Collaboration, Oracle Mobile Collaboration, Oracle Voicemail & Fax, Oracle Workspaces and Oracle Collaboration Suite Search. Each of these components provides you with a home page where you can administer them remotely.

See the section, "Introduction to Application Server Control for Collaboration Suite" in Chapter 3 of *Oracle Collaboration Suite Administrator's Guide* for more information about Oracle Enterprise Manager 10g Application Server Control Console for Collaboration Suite.

plication Server Control for Collabo Home J2EE Applications Ports	Dration Suite: OCS_ Infrastructure	M13_Apps.stana12.us.oracle.	com		
nome <u>JZEE Applications</u> <u>Ports</u>	Inirastructure				
				Page Refreshed Jun 2, 2005 2	2:05:54 PM
General		CPU Usage	Memory Usage		
Stor Status Up Host <u>stana12.us.oracle</u> Oracle Home /private/qatest/O		Application Server (3%) Idle (93%) Other (4%)	Application Server (5% 270MB) Free (2% 114MB) Other (93% 5,377MB)		
Jocenn oomponente					
(Start) (Stop) (Restart) (Reload) Select All   Select None				(Enable/Disab	
Start) (Stop) (Restart) (Reload) elect All   Select None elect Name		Start Time	CPU Usage (%)	Memory Usage (MB)	Administrat
(Start) (Stog) (Restart) (Reload) Select All   Select None elect Name Calendar Application System	Û	May 30, 2005 7:58:05 AM	0.00	Memory Usage (MB) 48.75	Administrat N/A
Start       Stop       (Restart)       (Reload)         ielect All       Select None         elect Name       Calendar Application System         Calendar Server       Calendar Server	<u>ዮ</u>	May 30, 2005 7:58:05 AM N/A	0.00 N/A	Memory Usage (MB) 48.75 N/A	Administrat N/A
Start     Stop     (Restart)     (Reload)       ielect All     Select None       elect Name       Calendar Application System       Calendar Server       Discussions	ት ት ት	May 30, 2005 7:58:05 AM N/A N/A	0.00 N/A N/A	Memory Usage (MB) 48.75 N/A N/A	Administrat N/A E
Start       Stop       Restart       Reload         islect All       Select None         elect Name         Calendar Application System         Calendar Server         Discussions         Files	ት ት ት ት ት	May 30, 2005 7:58:05 AM N/A N/A	0.00 N/A N/A N/A	Memory Usage (MB) 48.75 N/A N/A N/A	Administrat N/A E E E
Start)       (Stog.)       (Restart.)       (Reload.)         elect All       Select None         elect Name       Calendar Application System         Calendar Server       Discussions         Eles       Eles         HTTP_Server       HTTP_Server	ት ት ት ት ት ት ት ት ት ት ት ት ት ት ት ት ት ት ት	May 30, 2005 7:58:05 AM N/A N/A N/A N/A	0 0 0 N/A N/A N/A N/A	Memory Usage (MB) 48.75 N/A N/A N/A N/A	Administrat N/A E E E N/A
(Start)       (Stog)       (Restart)       (Reloag)         Select All       Select None         elect Name       (Calendar Application System)         Calendar Server       Discussions         Discussions       Elles         HTTP_Server       Mail Application	0 0 0 0 0 0 0	May 30, 2005 7:58:05 AM N/A N/A N/A N/A N/A	0 0 0 0 0 0 0 0 0 0 0 0 0 0 0 0 0 0 0	Memory Usage (MB) 48.75 N/A N/A N/A N/A N/A	Administrat N/A E P N/A E V/A
Start)       Stop)       Restart)       Reloag)         Select All       Select None         elect Name       Calendar Application System         Calendar Server       Discussions         Discussions       Files         HTTP_Server       Mail Application         Mobile Collaboration       Mobile Collaboration	0           0           0           0           0           0           0           0           0           0           0           0           0           0	May 30, 2005 7:58:05 AM N/A N/A N/A N/A N/A N/A	0 0 0 N/A N/A N/A N/A N/A	Memory Usage (MB) 48.75 N/A N/A N/A N/A N/A N/A	Administrat N/A E P E P N/A E P
Start)       Stog)       Restart)       Reloag)         Select All       Select None         elect Name       Calendar Application System         Calendar Server       Discussions         Discussions       Eiles         HITP_Server       Mail Application         Mobile Collaboration       OC4J_Files	0           0           0           0           0           0           0           0           0           0           0           0           0           0           0           0           0           0           0	May 30, 2005 7:58:05 AM N/A N/A N/A N/A N/A N/A N/A	0 0 0 N/A N/A N/A N/A N/A N/A	Memory Usage (MB)         48.75           48.75         N/A           N/A         N/A           N/A         N/A           N/A         N/A           N/A         N/A	Administrat N/A E P N/A E P N/A
Start)       Stog)       Restart)       Reloag)         Select All       Select None         elect Name       Calendar Application System         Calendar Server       Discussions         Discussions       Eiles         HTTP_Server       Mail Application         Mobile Collaboration       OC4J_Files         OC4J_imeeting       OC4J_imeeting		May 30, 2005 7:58:05 AM N/A N/A N/A N/A N/A N/A N/A N/A	0 0 0 N/A N/A N/A N/A N/A N/A N/A	Memory Usage (MB)         48.75           48.75         N/A           N/A         N/A           N/A         N/A           N/A         N/A           N/A         N/A           N/A         N/A	Administrat N/A E D E N/A E D N/A N/A
Start)       Stog)       Restart)       Reloag)         Select All       Select None         Select Name       Calendar Application System         Calendar Application System       Discussions         Discussions       Files         HTTP_Server       Mail Application         Mobile Collaboration       OC4J_Files         OC4J_meaning       OC4J_mail		May 30, 2005 7:58:05 AM N/A N/A N/A N/A N/A N/A N/A N/A N/A	0.00 N/A N/A N/A N/A N/A N/A N/A	Memory Usage (MB)         48.75           48.75         N/A           N/A         N/A	Administrat N/A E V N/A E V/A N/A N/A N/A
(Star)       (Stop)       Restart)       (Reloag)         Select All   Select None       Select Name       Select Name         Calendar Application System       Calendar Server         Discussions       Files         HTTP_Server       Mail Application         Mail Application       OC4J Files         OC4J_Mail       OC4J_OCSADMIN		May 30, 2005 7:58:05 AM N/A N/A N/A N/A N/A N/A N/A N/A N/A N/A	0.00 N/A N/A N/A N/A N/A N/A N/A N/A	Memory Usage (MB)         48.75           48.75         N/A           N/A         N/A	Administrat N/A E J E J N/A E J N/A N/A N/A N/A
Select All   Select None Select Name Calendar Application System Calendar Server Discussions Files HTTP_Server Mail Application Mobile Collaboration CC4J_Files OC4J_Files OC4J_mail		May 30, 2005 7:58:05 AM N/A N/A N/A N/A N/A N/A N/A N/A N/A	0.00 N/A N/A N/A N/A N/A N/A N/A	Memory Usage (MB)         48.75           48.75         N/A           N/A         N/A	Adminis N// E E N// E N// E N// N// N//

#### Figure 12–1 Oracle Enterprise Manager 10g Application Server Control Console for Collaboration Suite

# Oracle Enterprise Manager 10g Grid Control Concepts

Grid Control is an optional add-on tool which links to all of your Application Server and Oracle Collaboration Suite instances, allowing you to centrally manage all the Applications tier components of Oracle Collaboration Suite.

Grid Control is not installed with Oracle Collaboration Suite, but it can be installed from a separate installation CD-ROM that is part of the Oracle Collaboration Suite CD–ROM pack.

The Grid Control Console provides administrators with a wider view of their enterprise so they can manage multiple Oracle Collaboration Suite instances. In addition, the Grid Control Console provides a robust feature set designed to help you manage all aspects of your enterprise, including your Oracle databases, hosts, listeners, and other components.

See the section, "Introduction to Grid Control" in Chapter 3 of *Oracle Collaboration Suite Administrator's Guide* for more information about Oracle Enterprise Manager 10g Grid Control.

ORACLE Enterprise Manager 10g	Targets Deployments Alerts	Setup Preferences Help Logout Jobs Management System
	Page	Refreshed Mar 9, 2004 11:05:12 AM
View All Targets	Target Search	
Status	Search All Targets	Go
Total Monitored Targets 478 Groups 14		
All Targets Availability	Critical Patch Advisories	
18% 54% 28% □ Down(85) □ Unknown(135) □ Up(258)		ory information may be stale. Oracle resh job has not run successfully in 72 omMetalink
	Deployments Summary	
All Targets Alerts	View Database Installations	•
Critical 🔀 <u>58</u>	Targets without software invento	ry: 17 of 57 Collection Errors 🕝
Warning <b>(a)</b> 195 Errors <b>(d)</b> 160	Detailer a lande linderen (	Interim Patches
All Targets Jobs	Database Installations △ Oracle9i 9.0.1.4.0	Targets Installations Applied 3 5 No
Problem Executions (last 7 days) 🛞 <u>1</u>	Oracle9i 9.0.1.4.0a	3 5 No 0 1 No
Suspended Executions (last 7 days) 💉 0	Oracle9i 9.0.1.5.0	4 7 No
	Oracle9i 9.2.0.1.0	<u>3 4 No</u>
	Oracle9i 9.2.0.4.0	5 6 No
	Resource Center Documentation Release Notes Support Oracle Technology Network	

Figure 12–2 Oracle Enterprise Manager 10g Grid Control Console

# Oracle Enterprise Manager 10g Database Control Concepts

Oracle Enterprise Manager 10g Database Control is installed and configured when you install the Oracle Collaboration Suite database. As a result, you can use Database Control Console to manage the OracleAS Metadata Repository database. The functionality for managing the OracleAS Metadata Repository database can also be found in Grid Control.

The Database Control Console is similar to the Enterprise Manager Application Server Control Console, but it is used strictly for managing your Oracle Database. The Database Control Console provides a Web-based user interface for performing a wide variety of database management tasks.

See the section, "Introduction to the Database Control Console" in Chapter 3 of *Oracle Collaboration Suite Administrator's Guide* for more information about Oracle Enterprise Manager 10g Database Control.

#### Figure 12–3 Oracle Enterprise Manager 10g Database Control Console

ORACLE E Database Con		anager 10¢	3			<u>Set</u>	up Preferences	<u>Help Loqout</u> Database
Database	: OCSM	14DB.u	is.oracle.com				Log	ged in As SYS
Home Perfo	rmance <u>Adm</u>	inistration	Maintenance					
					Pa	age Refreshed Jun 25,	2005 2:01:32 P	M Refresh)
						View Da	ta Manually	~
General				Host CPU	Ac	tive Sessions		
Inst	Time Zone I ailability (%) tance Name Version Read Only I Dracle Home Listener	Jun 13, 200 PDT (Last 24 hour O CSM14DI 10.1.0.4.0 No (private/qati LISTENER_			<u>her</u> 25M14DB 1.5 0.0 SQ	0.24 0.27 0.01 Active Sessions L Response Time (%)	0.52	er I/O it
High Ava	ailability			Space Usage		Diagnostic Sun	nmary	
	Archive Area	t Backup Archiving	33 n/a Disabled n/a Disabled	Database Size (GB) 7 Problem Tablespaces • 0 Segment Findings Policy Violations ① 2 Dump Area Used (%) • 69	nfigured	Performance Findings All Policy Violations Alert Log Alerts Critical Warnings	∠ 24 <u>Jun 25, 2</u> <u>PM</u>	0 <u>05 12:49:09</u>
Alerts						-		
Category Al			GO					
Severity ⊽	Category	Name	Message			Alert Trigge	Last red Value	Last Value Collected
	Database Limits	Current Open Cursors Count		Cursors Count" is at 2688		Jun 13 12:47:4	2005 4,661,59	
	101 11	~ ·	000 0 00000	EU 1 0.4001 040470 I I		11 44	DOOF	

# Oracle Collaboration Suite Application Development Concepts

Oracle Collaboration Suite includes APIs that enable developers to embed and enable the functionality of Oracle Collaboration Suite components in their e-business applications.

This chapter contains the following sections:

- About Oracle Collaboration Suite Development Tools
- The Collaboration-Enabled Enterprise

# About Oracle Collaboration Suite Development Tools

The following sections describe the development tools available in Oracle Collaboration Suite:

- Oracle Contacts Development Tools
- Oracle Calendar Development Tools
- Oracle Content Services Development Tools
- Oracle Discussions Development Tools
- Oracle Mail Development Tools
- Oracle Real-Time Collaboration Development Tools
- Oracle Workspaces Development Tools

### **Oracle Contacts Development Tools**

Oracle Contacts provides single-repository contact management services which can be accessed by various Oracle Collaboration Suite components and clients. The Oracle Contacts API allows developers to create applications to operate on an address book repository.

See Oracle Contacts Java API Reference for the Java API for Address book.

#### **Oracle Calendar Development Tools**

Oracle Calendar includes an SDK, a Web Services toolkit, and comprehensive development documentation.

#### **Oracle Calendar SDK**

The Oracle Calendar SDK is a set of functions, written in C/C++ with corresponding Java functions, that developers can use to create applications that interface with Oracle Calendar. Using a native C interface, the SDK enables implementation using any language that can call C functions natively.

Using standard iCalendar objects to represent meetings and events, a developer can use the SDK functions to create programs that read and write calendar data, storing the information on the Oracle Calendar server.

The Oracle Calendar SDK includes the following:

- Shared library implementing the APIs
- C header file
- Java .jar file
- Javadoc HTML documentation for the SDK.
- Oracle Calendar client libraries
- Oracle Calendar ACE (authentication, compression, encryption) modules
- Sample/Demo programs.

Examples of programs that can be created include automated calendar subscriptions, custom interfaces to the Oracle Calendar server, or even migration utilities that allow for data extraction from any other system capable of producing iCalendar output.

See Chapter 1, "Overview of Calendar SDK" of *Oracle Calendar Application Developer's Guide* for more information about using the Calendar SDK C and Java API.

See Oracle Calendar SDK Java API Reference for Oracle Calendar SDK Javadoc.

#### **Oracle Calendar Web Services**

Oracle Calendar also provides developers with the Oracle Calendar Web services, which includes SOAP-based Web services and a set of Java APIs that facilitate the use of these Web services.

- Oracle Calendar portlet look and feel: Active content will be displayable through Oracle Calendar portlets, including unconfirmed event count and the number of open or overdue tasks.
- Reuse personal settings: The Web services toolkit enables applications to reuse personal default settings of other Calendar clients.
- Oracle Calendar searchlet: An Ultra Search-based searchlet that provides powerful content filtering.

See Chapter 9, "Oracle Calendar Web Services Toolkit Overview" of *Oracle Calendar Application Developer's Guide* for more information about using Oracle Calendar web Services.

See Oracle Calendar Web Services Java API Reference for Oracle Calendar Web services Javadoc.

## **Oracle Content Services Development Tools**

Oracle Content Services provides a set of SOAP-based Web services, and a set of Java API that facilitate the use of these Web services, that allow you to develop custom applications for sharing content. These Web services can be accessed using a fixed

URL, and provide interfaces to file and folder manipulation, group maintenance, and workflow methods.

See *Oracle Content Services Web Services API Reference* for more information about Content Services Web services.

See Oracle Content Services Web Services Java API Reference for Oracle Content Services Javadoc.

#### **Oracle Discussions Development Tools**

Oracle Discussions provides a set of APIs for developing applications that use threaded discussion forums.

See Oracle Discussions Java API Reference for more information.

#### Oracle Mail Development Tools

Oracle Mail provides a comprehensive e-mail development platform, with a set of APIs for mail operations through PL/SQL, C, the Oracle JavaMail API (OJMA), and XML. The APIs allow custom server rules for processing mail messages, a plug-in framework, and a complete set of PL/SQL mail store operations.

See Oracle Mail Application Developer's Guide for more information about developing for Oracle Mail.

#### Oracle Real-Time Collaboration Development Tools

Oracle Real-Time Collaboration provides developers with Oracle Real-Time Collaboration Integration Services. These are a set of SOAP-based Web services that allow developers to extend any enterprise or desktop application with the capabilities of Oracle Real-Time Collaboration. They are implemented as a set of servlets that can be accessed using a URL. They can also be called from a Java client by using the appropriate proxy JAR file.

See the Oracle Real-Time Collaboration Integration Services Web site, which can be accessed from the Oracle Real-Time Collaboration Web site Quicklinks section, for more in-depth information about using Oracle Real-Time Collaboration Integration Services, including URLs to WSDL files, proxy JAR files, and endpoints for each Web service, as well as demos and tutorials.

See Oracle Real-Time Collaboration Application Developer's Guide for general information about Oracle Real-Time Collaboration Integration Services.

#### **Oracle Workspaces Development Tools**

Oracle Workspaces provides you with the Oracle Workspaces SDK that consists of Java APIs that allows you to manage workspaces, their resources, and users.

See *Oracle Workspaces Application Developer's Guide* for information about developing applications with Workspaces SDK.

See Oracle Collaboration Suite Workspaces Java API Reference for Workspaces SDK Javadoc.

# The Collaboration-Enabled Enterprise

This section describes some possible ways you can develop applications with Oracle Collaboration Suite development tools.

- Content Management and Scheduling for Human Resources
- Scheduling for Education Facilities
- Content for E-Business Applications
- Secure Communications
- Portals
- Workspace Services

## **Content Management and Scheduling for Human Resources**

Suppose your organization has built an application that manages its human resources. In addition to handling information about your organization's employees, the application also stores data about job applicants.

You can extend this application with Oracle Collaboration Suite APIs so that a hiring manager can use Oracle Collaboration Suite components directly from it. Use Oracle Calendar SDK or Oracle Calendar Web services so that the hiring manager can schedule interviews on Oracle Calendar between the applicant and other employees. Use Oracle Content Services Web services so that the hiring manager can store each applicant's resume in an Oracle Content Services shared folder. The user interface of this application could look like the following:

Figure 13–1 A sample application using Oracle Content Services and Calendar APIs

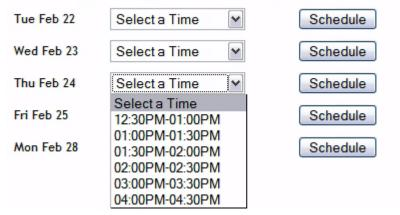
Applicant Name				Resume - link to Files Workspace			
Position	۲						
	nterviewer	Summary	Арро	intment			
	Hiring Mgr	B+	12/8/	03 2pm			
	Grp Mgr		12/10/	/03 3pm	2		
	Director		Create Appt				
	VP		Crea	te Appt			
Debrief	Interviewer	Comple	ite?				
	Hiring Mgr	Yes	ee î				
	Grp Mgr	Schedu	iled	Grou	up Debrief - not yet schedule		
	Director	Not Sche	duled	On	sate Group		
	VP	Not Sche	duled	1	Debrief pointment		

# **Scheduling for Education Facilities**

A university requires a system in which students can log in and schedule appointments with their career counselor. You can use Oracle Calendar SDK or Oracle Calendar Web services to build a Web site where a student can view the availability of the counselor through a combo box and schedule an appointment with the click of a button. The appointment would then appear on both the student's and the counselor's schedule. The Web site might look like the following:

#### Figure 13–2 A sample schedule created with Oracle Calendar integration

Jacquelyn Michel Gist has these appointment slots available in the next two weeks. To schedule an appointment, select a time under your desired date and click "Schedule."



#### Content for E-Business Applications

You can embed Oracle Content Services in Product Lifecycle Management (PLM), an Oracle E-Business Suite application. Suppose your organization needs to store and manage all documents related to product market research, customer requirements, schematics and specifications, and marketing and training materials. Rather than create a separate database specifically for PLM to store this material, you can embed Oracle Content Services in PLM. This would allow other business processes to access this documentation archive, since it is managed by Oracle Content Services, not PLM. However, you can define policies specific to PLM; For example, you could require that specifications have enforced metadata, or that marketing and training materials expire after two years.

#### Secure Communications

A financial institution needs to maintain secure electronic communications between their private clients and their account representatives. You can use Oracle Mail APIs for secure communication and storage, and Oracle Mail's server side rules for custom message routing. In addition, you can use Oracle Real-Time Collaboration Integration Services to implement secure instant messaging.

#### Portals

Role-based Portals provide a common way for all users to access business applications, content, and collaboration, personalized and secured for the business needs of the individual user. In a Role-based Portal, each individual's role in the workforce defines which applications are available. Content and collaboration can be made available alongside business applications to facilitate team interactions. For instance, a Purchasing Manager may need access to legacy inventory applications, documents such as materials data sheets and supplier quotes, as well as team communications including a list of team members, project calendar, contacts, and supporting documents. A Role-based Portal provides access to all of the business applications, content and communication required to perform day-to-day activities. The Portal becomes the common source of business information for all employees, customers and suppliers.



Collaboration V Proje	ect Directory 💚 <u>Project Intellige</u> r	ce			
Project List	T	Project Members		<b>不</b> ×	
My Projects		Name Role	Work Phone	Time Zone	
ABC-Financials Implement	ation Workspace Project	🔲 🛊 <u>Gray, Donald R</u> Director	617-556-4563	U.S. Eastern (GMT-5)	
Engineering + Construction-1	00 <u>Workspace</u> Project	🗌 📔 🕴 <u>Hamilton, Ms. Anne</u> 🛛 Busines:	s Analyst 914-456-6788	U.S. Eastern (GMT-5)	
Software Systems	Workspace Project	Heather, Ms. Emily Busines	s Analyst 206-301-1039	U.S. Pacific (GMT-8)	
		🚽 🔲 🕈 <u>Marlin, Ms. Amy</u> Project N	/lanager 339-669-0987	U.S. Eastern (GMT-5)	
Search	Ŧ	📕 🔲 🕈 <u>Scott, Francis</u> Develope	r	U.S. Pacific (GMT-8)	
Search	Go				
		Send Email Send Instant N	lessage Schedule Meeting	View Agenda	
Event Calendar	T				
Date and Time	Appointment	Project Documents		<b>⊼</b> ×	
4/27-11:00 AM 4/28-1:00 PM	Status Meeting Project Review	Document Name	R	Size Last Modified	
4/29-10:00 AM	Client Engagement	🔲 🗖 🙆 ABC-Financials Implementation-f		03/21/05	
5/3-1:00 PM	Project Review	🗖 🗀 Design Documents		04/27/05	
Daily Notes & Day Events		🔲 🗀 Project folder	04/27/05		
No Daily Notes or Day Events					
Web Conferences	Ŧ	🗧 🗖 🖾 Requirements		04/27/05	
Instant Meeting		🔲 🗀 Standards		04/27/05	
Title		🗖 🗖 Strategy		04/27/05	
Password	Start Meeting	🔲 🐨 ABC Financials Bid Proposal.doo	;	752 KB 04/27/05	
Join Meeting		🔲 🛅 ABC-Financials-Implementation (	502752) revised.mpp	840 KB 03/21/05	
* ID		Detailed Business Processes Flo	<i>,</i>	0 KB 04/24/05	
Password	Join Meeting	E Bus Suite Summary Description	ns.doc	696 KB 03/21/05	
	John Meeting	Financials Project Overview.ppt		240 KB 04/24/05	
* Indicator a required field					

# **Workspace Services**

A technical support organization can use Oracle Workspaces API to augment an existing support system with a workspace for every support issue. Within the same workspace, the organization can do the following:

- Share all data about the support issue with the customer, and engage the customer in discussions, presentations, and e-mail exchanges.
- Archive the resolved issue, or escalate the same workspace to another team.
- Use in-house analysis tools and data and information collected from the customer to resolve the issue.

Figure 13–4	A Sample application created with the Oracle Workspaces AP	1
-------------	--	---

Welcome to University ABC's application page
Name
Email address
Please schedule a 1-hr interview with one of our alumni:
Choose a date 6/29/05
Get available times
Choose a time 1:00 PM
Please upload your application and personal essay:
Application Form Browse
Personal Essay Browse
submit application

# Glossary

#### access roles

Oracle Content Services security is based on access roles, which specify what kind of access a user has to files, folders, Libraries, Containers, and links in Oracle Content Services. Each role is made up of a set of permissions — a permission represents the ability to perform a specific Oracle Content Services action or operation.

#### ACE

Authentication, Compression, and Encryption framework for the calendar server.

#### API

Application Program Interface (API) is a set of code or tools that is required for developing an application. All the commonly used operating environments like Linux provide APIs that can be used to develop applications that are consistent across a particular operating environment.

#### agenda or calendar

The scheduling calendar of a user or resource.

#### **Applications Tier**

The tier of Oracle Collaboration Suite that runs the server applications that provide specific functionality to end-users. The term "Applications tier" replaces the term "middle tier" that was used in previous releases. Each Applications tier corresponds to an instance of Oracle Application Server. See also Oracle Collaboration Suite Applications.

#### availability

Availability is the percentage or amount of time that a computing system provides application service.

#### BindDN

Distinguished name used to authenticate to the Directory Server when performing an operation. See your Directory Server documentation for more information.

#### BPEL

The Business Process Execution Language (BPEL) is an XML-based markup language for composing a set of discrete Web services into an end-to-end process flow.

#### **BPEL Process Manager**

Oracle BPEL Process Manager is a component of Oracle Application Server. It includes the BPEL Server, the BPEL Console, the BPEL Worklist application for human-centric workflows, and the BPEL Designer. You can use the BPEL Designer, an Oracle JDeveloper-based design tool, to graphically create custom workflows for use in Oracle Content Services.

#### **Calendar Administrator**

A Web-based tool for online Oracle Calendar administration.

#### **Clients Tier**

The tier of Oracle Collaboration Suite that consists of the end-user applications that reside on client devices, such as desktops, laptops, wireless phones, and PDAs. See also Oracle Collaboration Suite Applications.

#### **Collaboration Suite Database**

The default database shipped with Oracle Collaboration Suite to hold application data.

#### **Committed Data Cache**

The Committed Data Cache provides caching of the attribute values of frequently used objects without a database request, greatly improving performance and scalability.

#### **CT Server**

A standard developed by the Enterprise Computer Telephony Forum that defines the infrastructure required to build platform-independent computer telephony applications.

#### **Directory service**

A database application designed to manage descriptive, attribute-based information about people and resources within an organization.

#### **Distinguished Name**

String representation of an entry's name and location in an LDAP directory.

#### **Document Conversion Server**

The server that converts supported document types to HTML for viewing in document presentation mode.

#### DMZ

The "demilitarized zone" is a subnetwork located between a company's corporate intranet and the Internet.

#### **End User**

A person who accesses an Oracle Collaboration Suite 10g service from a client device.

#### FTP

FTP, the File Transfer Protocol, is one of the three protocols supported by Oracle Content Services. It is used for file transfers across Wide Area Networks such as the Internet. FTPS, also known as secure FTP, is also supported.

#### HTTP

HTTP, the Hypertext Transfer Protocol, is one of the three protocols supported by Oracle Content Services. It is used for Web browser-based access. HTTP has been extended with WebDAV, a protocol designed for Wide Area Networks such as the Internet.

The Oracle HTTP Server, not to be confused with the Oracle Content Services HTTP protocol server (EcmHttpServer), is the Web server component of Oracle Application Server. It is based on the Apache HTTP Server, version 1.3.28.

#### **Identity Management**

Identity management is the process by which various components in an identity management system manage the security life cycle for network entities in an organization, and most commonly refers to the management of an organization's application users. Oracle Identity Management is an integrated infrastructure that provides distributed security to Oracle products. Oracle Identity Management includes the following components: Oracle Internet Directory, Oracle Directory Integration and Provisioning, Oracle Delegated Administration Services, OracleAS Single Sign-On, and Oracle Application Server Certificate Authority.

#### IMAP

Internet Message Access Protocol is an Internet protocol for accessing e-mail on a remote server from a local client. It enables efficient operation such as downloading only essential data by first getting the e-mail header before the actual e-mail download. This makes the protocol well suited to remote environments.

#### Infrastructure Tier

The tier of Oracle Collaboration Suite that consists of the components that provide services, such as identity management and metadata storage, for the Applications Tier. Components of the Infrastructure tier include Oracle Collaboration Suite Database and Oracle Identity Management. See also Oracle Collaboration Suite Infrastructure.

#### LDAP

Lightweight Directory Access Protocol or LDAP, is an Internet protocol that applications use to look up contact information from a server, such as a central directory. LDAP servers index all the data in their entries, and "filters" may be used to select just the person or group you want, and return just the information you want.

#### Load Balancer

A very fast network device which can distribute Web requests to a large number of physical servers. The purpose of a load balancer (LBR) is to provide a single published address to the client browsers, and, in the case of Oracle Real-Time Collaboration, provide multiple Oracle Real-Time Collaboration Core Components Applications tiers which actually service the requests, based on the distribution of the requests done by the LBR.

#### **Management Agent**

The Oracle Management Agent is an Oracle Enterprise Manager Grid Control process deployed on each monitored host. The Oracle Management Agent is responsible for monitoring all targets on the host, for communicating that information to the Applications tier Management Service, and for managing and maintaining the host and its targets. Each Management Agent needs to be installed in its own Oracle home.

#### Node

An Oracle node is the application software that comprises the product, along with the underlying Java Virtual Machine (JVM) required to support the software at runtime. There are two types of nodes: regular nodes, and HTTP nodes. Each node is based on a particular node configuration.

#### **Oracle Application Server Control for Collaboration Suite**

The Oracle Enterprise Manager 10g Application Server Control for Oracle Collaboration Suite (short name: Application Server Control for Collaboration Suite) is a Web-based management interface used to manage Oracle Collaboration Suite Applications tier hosts. Oracle Content Services system administrators can use the Application Server Control for Collaboration Suite to operate and monitor system processes associated with the Oracle Content Services domain and nodes.

#### OC4J

Oracle Application Server Containers for J2EE (OC4J) is a complete set of J2EE containers written entirely in Java that execute on the Java Virtual Machine (JVM) of the standard Java Development Kit (JDK). OC4J supplies the following J2EE containers: a servlet container that complies with the servlet 2.3 specification, a JSP container that complies with the Sun JSP 1.2 specification, and an EJB container that complies with the EJB 2.0 specification.

#### **Oracle Collaboration Suite**

An integrated suite of software applications to enable communication, messaging, and content sharing in an enterprise environment. At an architectural level, it includes three tiers: an Applications Tier, which consists of server applications that provide the basic functionality, a Clients Tier, which consists of applications on desktops, laptops, and wireless devices, and an Infrastructure Tier, which provides centralized services, such as identity management and metadata storage, for the applications.

#### **Oracle Collaboration Suite Applications**

The applications that make up Oracle Collaboration Suite, namely:

- Oracle Calendar
- Oracle Collaboration Suite Search
- Oracle Content Services
- Oracle Discussions
- Oracle Mail
- Oracle Mobile Collaboration
- Oracle Real-Time Collaboration
- Oracle Voicemail & Fax
- Oracle Workspaces

Each of the preceding applications is a component of Oracle Collaboration Suite Applications. These applications rely on the services provided by the Infrastructure Tier. See also Applications Tier.

#### **Oracle Collaboration Suite Database**

The default database included with Oracle Collaboration Suite to hold application data and metadata. The Oracle Collaboration Suite Database is part of the Oracle Collaboration Suite Infrastructure.

#### **Oracle Collaboration Suite Infrastructure**

The underlying components that support Oracle Collaboration Suite and provide centralized product metadata and security services, configuration information, and data repositories for Oracle Collaboration Suite Applications. Oracle Collaboration Suite Infrastructure uses and builds on OracleAS Infrastructure. It includes the Oracle

# Collaboration Suite Database and Oracle Identity Management. See also Infrastructure Tier.

#### **Oracle Enterprise Manager**

Oracle Enterprise Manager is a systems management software application that enables you to manage and monitor Oracle Application Server instances and other Oracle server products. Oracle Enterprise Manager has three separate Web-based interfaces: the Application Server Control, the Application Server Control for Collaboration Suite, and the Grid Control.

#### **Oracle Identity Management**

An integrated set of components that provide distributed security to Oracle products and make it possible to centrally and securely manage enterprise identities and their access to applications in the enterprise. It includes the following components: Oracle Internet Directory, Oracle Directory Integration and Provisioning, Oracle Delegated Administration Services, OracleAS Single Sign-On, and Oracle Application Server Certificate Authority.

#### **Oracle Universal Installer**

The Oracle Universal Installer (OUI) is the installation wizard through which you can install Oracle products, including the Oracle database, Oracle Application Server, and Oracle Collaboration Suite.

#### OPMN

Oracle Process Manager and Notification Server (OPMN) manages all the components within an application server instance, including Oracle HTTP Server, OC4J processes, and OracleAS WebCache. It channels all events from different components to all components interested in receiving them. Use OPMN to manage Oracle Content Services processes like HTTP nodes and regular nodes.

#### **Oracle Enterprise Manager Grid Control**

The Oracle Enterprise Manager Grid Control is a Web-based management interface used for centralized management of Oracle Collaboration Suite Applications tiers, Oracle Collaboration Suite Infrastructure tiers, and Oracle database hosts. Oracle Content Services system administrators can use the Grid Control for access to Oracle Content Services metrics, such as document statistics, node statistics, and users, including access to historical metric data.

#### **Oracle Internet Directory**

Online directories are used by enterprises with distributed computer systems for fast searches, cost-effective management of users and security, and a central integration point for multiple applications and services. Oracle Internet Directory is an LDAP (Lightweight Directory Access Protocol) service that combines Oracle's database technology with the LDAP v3 directory standard. Oracle Internet Directory is a component of Oracle Identity Management. It is also tightly integrated with the Oracle Database. All Oracle Collaboration Suite users are created and managed in Oracle Internet Directory.

#### POP

Post Office Protocol is a standard protocol used by a client to receive e-mail that has been sent to the client over the Internet. The protocol is used to retrieve the client's e-mail from the server.

POP3 is the most recent version of this protocol and is typically included in software e-mail applications such as Outlook Express. POP is also built into popular browsers

like Microsoft Explorer and Netscape. POP3 is usually employed with SMTP. IMAP is the alternative protocol to POP3, with more features for handling e-mail on the server.

#### Portal

OracleAS Portal is a component of Oracle Application Server that is used for the development, deployment, administration, and configuration of enterprise class portals. OracleAS Portal incorporates a portal building framework with self-service publishing features to enable you to create and manage information accessed within your portal.

#### presence

The current availability of a contact, displayed in the Oracle RTC Messenger window. A contact can be "available" to receive chat messages or invitations to Web conferences, or "away." Contacts can customize their presence categories. See also group presence.

#### RAC

An Oracle Real Application Cluster (RAC) consists of two or more computers configured to interact to provide the appearance of a single Oracle database. These two or more nodes are linked by an interconnect. The interconnect serves as the communication path between each node in the cluster database. Each Oracle instance uses the interconnect for the messaging that synchronizes each instance's use of shared resources. Oracle also uses the interconnect to transmit data blocks that are shared by the multiple instances. The datafiles accessed by all the nodes are the primary type of shared resource. RAC requires that all nodes have simultaneous access to the shared disks to give the instances concurrent access to the database.

#### Resource

An inanimate object, such as a conference room or a piece of equipment, that has its own calendar. When creating an event in their calendar, users can invite resources in the same way that they invite other users. Resources are managed by users who act as designates. Resources can also be used to create a calendar for tracking related enterprise-wide information, such as company holidays or employees' travel schedules.

#### Single Sign-On

OracleAS Single Sign-On is a component of Oracle Application Server that enables users to log in to all features of the Oracle Application Server product suite, as well as to other Web applications, using a single user name and password. Oracle Content Services users log in to Oracle Content Services using their SSO password.

#### SYSOP

The administrator of a calendar server node.

#### VoIP

Voice over IP is a category of hardware and software that uses the Internet as the transmission medium for telephone calls. Voice data is sent in digital form in packets rather than in the traditional circuit-committed protocols of the public switched telephone network (PSTN). A major advantage of VoIP and Internet telephony is that it eliminates ordinary toll charges.

#### WebCache

OracleAS WebCache is a component of Oracle Collaboration Suite that improves the performance, scalability, and availability of frequently used Web sites. By storing frequently accessed URLs in memory, OracleAS WebCache eliminates the need to

repeatedly process requests for those URLs on the Web server. OracleAS WebCache uses invalidation-based caching.

# Index

## Α

administration tools Application Server Control, 4-2 administrators System, 4-2 Application Server Control about, 4-2 availability (presence) in Oracle Messenger, 8-1

#### В

Business Example content enabling e-business applications, 13-5 portals, 13-5 scheduling solutions for education facilities, 13-4 secure communications, 13-5 workspace services, 13-6

## С

Categories about, 4-4 Centralized management in Oracle Collaboration Suite short description, 1-6 chat archives, 8-4 clients WebDAV, 4-11 Common Address Book about, 1-10 Content Enabling E-Business Applications business example, 13-5

# D

Development tools short description, 1-5

# Ε

edit-in-place, 4-6 End-User Documentation Portal about, 1-7

# F

features Oracle 9iAS Wireless, 7-1, 7-2 Oracle Calendar, 3-1 Oracle Email, 6-1 files Categories, 4-4 editing in place, 4-6 history, 4-5 reviewing, 4-5 versions of, 4-5 full-duplex voice chat, 8-2

## Η

history file, 4-5 HTTP protocol, 4-11

## М

Microsoft Web Folders, 4-6

# 0

Oracle Address Book API about, 13-1 Oracle Calendar about, 3-1 access and designate rights, 3-2 API, 13-1 features, 3-1 remote administration, 3-3 scheduling web conferences, 8-1 SDK, 13-2 short description, 1-2 Web Conferencing integration, 3-2, 3-3 Web Services, 13-2 Oracle Calendar application system short description, 1-2 Oracle Calendar SDK about, 13-2 Oracle Calendar Sync short description, 1-2 Oracle Calendar Web Services about, 3-8, 13-2

Oracle Collaboration Suite Developer's Tools short description, 1-5 Oracle Collaboration Suite Search about, 4-4 short description, 1-4 Oracle Collaborative Portlets about. 1-8 **Oracle Contacts** about, 1-10 Oracle Content Services about, 4-1 API, 13-2 features, 4-1 short description, 1-2 Oracle Content Services API about, 13-2 Oracle Discussions short description, 1-3 Oracle Discussions API about, 13-3 Oracle Email about, 6-1 features, 6-1 filters, 6-2 open standards, 6-2 thin client, 6-5, 6-6 Oracle Enterprise Manager short description, 1-6 Oracle Enterprise Manager 10g Database Control about, 12-3 Oracle Enterprise Manager Application Server Control Console about, 12-1 Oracle Enterprise Manager Grid Control 10g about, 12-2 Oracle Identity Management Self-Service Console about, 1-10 Oracle Internet Directory, 8-1 Oracle JDeveloper, 4-5 Oracle Mail API, 13-3 Oracle Messenger presence and, 8-1 short description, 1-3 Oracle Mail API about, 13-3 Oracle Messenger about, 8-1 chat archives, 8-4 exchanging files using, 8-3 presence, 8-1 voice chat, 8-3 Oracle Messenger console, 8-3 Oracle Mobile Collaboration short description, 1-3 Oracle Real-Time Collaboration about, 8-1 API, 13-3 short description, 1-4 Oracle Real-Time Collaboration Add-in for Microsoft Office, 8-4

Oracle Real-Time Collaboration API about, 13-3 Oracle Real-Time Collaboration Web Client, 8-2 Oracle Ultra Search about, 9-1 Oracle Voicemail & Fax about, 5-1, 10-1, 11-1 centralized management, 10-2 development tools, 10-3 fax capabilities, 10-2 message store, 10-2, 10-3 standards, 10-2, 10-3 voice interface, 10-2 wireless notification, 10-2 Oracle Webmail overview, 6-5 Oracle Workflow about, 4-5 Oracle Workspaces API, 13-3 short description, 1-5 Oracle Workspaces API about, 13-3 Oracle9iAS Wireless about, 7-1 address book access, 7-2 calendar access, 7-2 features, 7-1, 7-2 voice access, 7-2

#### Ρ

Portals business example, 13-5 presence (availability) in Oracle Messenger, 8-1 Project Folder quota, 4-3 protocols HTTP, 4-11

# Q

quotas Project Folder, 4-3

# R

Real-Time Collaboration Sites, 8-4 Related Documentation Address Book Java API, 13-1 Collaborative Portlets, 1-9 Common Address Book, 1-10 End-User Documentation Portal, 1-8 Oracle Application Server Metadata Repository Schemas, 2-3 Oracle Calendar, 3-8 Oracle Calendar, 3-8 Oracle Calendar SDK, 13-2 Oracle Calendar Web Services, 13-2 Oracle Collaboration Suite Search, 9-2 Oracle Content Services API, 13-3 Oracle Discussions, 5-3 Oracle Discussions Java API, 13-3 Oracle Enterprise Manager, 1-6, 1-7 Oracle Mail, 6-6 Oracle Mail API, 13-3 Oracle Mobile Collaboration, 7-3 Oracle Real-Time Collaboration Integration Services, 13-3 Oracle Voicemail & Fax, 10-4 Oracle Workspaces, 11-3 Oracle Workspaces API, 13-3 Provisioning, 1-10 remote administration, 3-3 review process custom, 4-5

#### S

Scheduling Solutions for Education Facilities business example, 13-4 searches advanced, 4-4 Category, 4-4 Oracle Collaboration Suite, 4-4 simple, 4-4 Secure Communications business example, 13-5 Security accountability and intrusion detection, 1-10 authentication, 1-9 authorization and access control, 1-9 data protection, 1-10 in Oracle Collaboration Suite, 1-9 Security in Oracle Collaboration Suite executive summary, 1-9 server-side filters overview, 6-2 Simplified User Provisioning in Oracle Collaboration Suite, 1-10 Sites Real-Time Collaboration, 8-4 System Administrator, 4-2

#### U

User Provisioning about, 1-10

#### V

versioning, 4-5 voice chat, 8-2 Voice Over IP, 8-2 voice streaming, 8-2

#### W

Web conferences about, 8-1Web Conferencing console, 8-3Web Folders, 4-6WebDAV clients, 4-11 workflow designer, 4-5 Workspace Services business example, 13-6 workspaces editing files, 4-6