Proceedings of the Linux Symposium

June 27th–30th, 2007 Ottawa, Ontario Canada

Conference Organizers

Andrew J. Hutton, *Steamballoon, Inc.* C. Craig Ross, *Linux Symposium*

Review Committee

Andrew J. Hutton, *Steamballoon, Inc.*Dirk Hohndel, *Intel*Martin Bligh, *Google*Gerrit Huizenga, *IBM*Dave Jones, *Red Hat, Inc.*C. Craig Ross, *Linux Symposium*

Proceedings Formatting Team

John W. Lockhart, *Red Hat, Inc.*Gurhan Ozen, *Red Hat, Inc.*John Feeney, *Red Hat, Inc.*Len DiMaggio, *Red Hat, Inc.*John Poelstra, *Red Hat, Inc.*

Authors retain copyright to all submitted papers, but have granted unlimited redistribution rights to all as a condition of submission.

Linux readahead: less tricks for more

Fengguang Wu Hongsheng Xi Jun Li University of Science and Technology of China wfg@ustc.edu, {xihs,Ljun}@ustc.edu.cn

Nanhai Zou Intel Corporation

nanhai.zou@intel.com

Abstract

The Linux 2.6 readahead has grown into an elaborate work that is hard to understand and extend. It is confronted with many subtle situations. This paper highlights these situations and proposes alternative solutions to them. By adopting new calling conventions and data structures, we demonstrate that readahead can be made more clean, flexible and reliable, which opens the door for more opportunities.

1 Introduction

1.1 Background

Readahead is a widely deployed technique to bridge the huge gap between the characteristics of disk drives and the inefficient usage by applications. At one end, disk drives are good at large sequential accesses and bad at seeks. At the other, applications tend to do a lot of tiny reads. To make the two ends meet, modern kernels and disk drives do readahead: to bring in the data before it is needed and try to do so in big chunks.

Readahead brings three major benefits. Firstly, I/O delays are effectively hidden from the applications. When an application requests a page, it has been prefetched and is ready to use. Secondly, disks are better utilized by large readahead requests. Lastly, it helps amortize request processing overheads.

Readahead typically involves actively detecting the access pattern of all read streams and maintaining information about them. Predictions based on on where and how much data will be needed in the near future are

made. Finally, carefully selected data is read in before being requested by the application.

There exist APIs (posix_fadvise(2), madvise(2)) for the user-space to inform the kernel about its access pattern or more precise actions about data, but few applications bother to take advantage of them. They are mostly doing sequential or random reads, and expecting the kernel to serve these common and simple cases right.

So the kernel has to guess. When done right, readahead can greatly improve I/O throughput and reduce application visible I/O delays. However, a readahead miss can waste bandwidth and memory, and eventually hurt performance.

1.2 A brief history

Linux 2.6 implements a generic readahead heuristic in its VFS layer.

The unified readahead framework was first introduced [1] in the early 2.5 time by Andrew Morton. It features the current/ahead windows data structure; readahead/read-around heuristics; protection against readahead thrashing, aggressive cache hits [2] and congested queues [3]. The mmap read-around logic was later taken out by Linus Torvalds[4]. The separation of read-ahead and read-around yields better solutions for both. The rather chaotic mmap reads from executables can now be prefetched aggressively, and the readahead logic can concentrate on detecting sequential reads from random ones.

Handling sequential and random reads right, however, turned out to be a surprisingly hard mission. One big

challenge comes from some mostly random database workloads. In three years, various efforts were made to better support random cases [5, 6, 7, 8, 9]. Finally, Steven Pratt and Ram Pai settled it down by passing the read request size into page_cache_readahead() [10, 11]. The addition of read size also helped another known issue: when two threads are doing simultaneous pread() s, they will be overwriting each other's readahead states. The readahead logic may see lots of 1-page reads, instead of the true pread() sizes. The old solution, in the day when page_cache_readahead() was called once per page, was to take a local copy of readahead state in do_generic_mapping_read [12, 13].

1.3 Moving on

Linux 2.6 is now capable of serving common random/sequential access patterns right. That may be sufficient for the majority, but it sure can do better.

So comes the adaptive readahead patch [14], an effort to bring new readahead capabilities to Linux. It aims to detect semi-sequential access patterns by querying the page-cache context. It also measures the read speed of individual files relative to the page-cache aging speed. That enables it to be free from readahead thrashing, and to manage the readahead cache in an economical way.

The lack of functionality is not an issue with regard to readahead, in fact the complexity of the code actually prevents further innovation. It can be valuable to summarize the experiences we learned in the past years, to analyze and reduce the source of the complexity is what motivated us to do the work of required for this paper.

We propose a readahead algorithm that aims to be clean. It is called on demand, which helps free readahead heuristics from most of the chores that the current algorithm suffers from. The data structure is also revised for ease of use, and to provide exact timing information.

1.4 Overview of the rest of the paper

In Section 2, we first discuss the readahead algorithm as in Linux 2.6.20, then proceed to discuss and propose new solutions to the three major aspects (data structure, call scheme, and guideline) of readahead. In Section 3, we analyze how the old/new readahead algorithms work out in various situations. Finally, Section 4 gives benchmark numbers on their overheads and performance.

2 Readahead Algorithms

2.1 Principles of 2.6 readahead

Figure 1 is a brief presentation of the readahead algorithm in Linux 2.6.20. The heuristics can be summarized in four aspects:

sequential detection If the first read at the start of a file, or a read that continues from where the previous one ends, assume a sequential access. Otherwise it is taken as a random read.

The interface demands that it be informed of every read requests. prev_page is maintained to be the last page it saw and handled. An oversize read (read_size > max_readahead) will be broken into chunks of no more than max_readahead and fed to the readahead algorithm progressively.

readahead size There are three phases in a typical readahead sequence:

initial When there exists no current_window or ahead_window, the size of initial readahead is mainly inferred from the size of current read request. Normally readahead_size will be 4 or 2 times read_size.

ramp-up When there is a previous readahead, the size is doubled or x4.

full-up When reaching max_readahead.

It is possible to jump directly into full-up phase, if the request size is large enough (e.g. sendfile(10M)).

readahead pipelining To maximally overlap application processing time and disk I/O time, it maintains two readahead windows: current_window is where the application expected to be working on; ahead_window is where asynchronous I/O happens. ahead_window will be opened/renewed in advance, whenever it sees a sequential request that

- is oversize
- has only current_window
- crossed into ahead_window

```
do_generic_mapping_read:
 2
       call page_cache_readahead
 3
        for each page
 4
            if is prev_page + 1
 5
                call page_cache_readahead
 6
            if page not cached
 7
                report cache miss
 8
                leave cache hit mode
 9
10 page_cache_readahead:
11
        handle unaligned read
12
        set prev_page to current page index
13
        if in cache hit mode
14
            return
15
        shift prev_page to the last requested page,
16
            but no more than max_readahead pages
        if is sequential read and no current_window
17
            make current_window
18
19
            call blockable_page_cache_readahead
20
            if is oversize read
21
                call make_ahead_window
22
       elif is random read
23
            clear readahead windows
2.4
            limit size to max_readahead
2.5
            call blockable_page_cache_readahead
26
        elif no ahead_window
27
            call make_ahead_window
28
        elif read request crossed into ahead_window
29
            advance current_window to ahead_window
30
            call make_ahead_window
31
        ensure prev_page do not overrun ahead_window
32
33 make_ahead_window:
34
        if have seen cache miss
35
            clear cache miss status
36
            decrease readahead size by 2
37
       else
38
            x4 or x2 readahead size
39
            limit size to max_readahead
40
        call blockable_page_cache_readahead
41
42 blockable_page_cache_readahead:
        if is blockable and queue congested
43
44
            return
45
        submit readahead io
46
        if too many continuous cache hits
47
            clear readahead windows
48
            enter cache hit mode
```

Figure 1: readahead in 2.6.20

cache hit/miss A generic *cache hit/miss* happens when a page to be accessed is found to be cached/missing. However, the terms have specific meanings in 2.6 readahead.

A readahead cache hit happens when a page to be readahead is found to be cached already. A long run of readahead cache hits indicates an already cached file. When the threshold VM_MAX_CACHE_HIT (=256) is reached, readahead will be turned off to avoid unnecessary lookups of the page-cache.

A readahead cache miss happens when a page that was brought in by readahead is found to be lost on time of read. The page may be relaimed prematurely, which indicates readahead thrashing. The readahead size can be too large, so decrease it by 2 for the next readahead.

2.2 Readahead windows

The 2.6 readahead adopts dual windows to achieve readahead pipelining: while the application is walking in the current_window, I/O is underway in the ahead_window. Although it looks straightforward, the implementation of this concept is not as simple as one would think.

For the purpose of pipelining, we want to issue I/O for the next readahead before the not-yet-consumed readahead pages fall under a threshold, *lookahead size*. A value of lookahead_size = 0 disables pipelining, whereas lookahead_size = readahead_size opens full pipelining.

The current/ahead windows scheme is one obvious way to do readahead pipelining. It implies lookahead_size to be readahead_size - read_size¹ for the initial readahead. It then ranges from readahead_size to readahead_size + read_size for the following ones. It is a vague range due to the fact that 2.6.20 readahead pushes forward the windows as early as it sees the read request (instead of one realtime page read) crossing into the ahead_window.

However, the scheme leads to obscure information and complicated code. The lookahead size is implicitly coded and cannot be freely tuned. The timing information for the previous readahead may be too vague to be

useful. The two windows bring three possible combinations of on/off states. The code has to probe for the existence of current_window and/or ahead_window before it can do any query or action on them. The heuristics also have to explicitly open ahead_window to start readahead pipelining.

Now let's make a study of the information necessary for a sequential readahead:

- To work out the position of next readahead, that of the previous one will be sufficient: We normally apply a simple size ramp up rule: (offset, size) => (offset+size, size*2).
- 2. Optionally, in case the previous readahead pages are lost, the timing information of their first enqueue to inactive_list would be helpful. Assume the reader is now at offset, and was at page la_index when the lost pages were first brought in, then thrashing_threshold = offset la_index.
- 3. To achieve pipelining, indicating a *lookahead page* would be sufficient: on reading of which it should be invoked to do readahead in advance.

We revised the data structure (Figure 2) to focus on the previous readahead, and to provide the exact timing information. The changes are illustrated in Figure 3 and compared in Table 1.

2.3 Readahead on demand

The 2.6 readahead works by inspecting *all* read requests and trying to discover sequential patterns from them. In theory, it is a sound way. In practice, it makes a lot of fuss. Why should we call excessively into page_cache_readahead() only to do nothing? Why handle cache hits/misses in convoluted feedback loops?

In fact, there are only two cases that qualify for a readahead:

sync readahead on cache miss A cache miss occurred, the application is going to do I/O anyway. So try readahead and check if some more pages should be piggybacked.

lassume read_size <= max_readahead</pre>

Figure 2: revising readahead data structure

Figure 3: tracking readahead windows

question	on-demand readahead	2.6.20 readahead	
when to do next read-	lookahead_index	around ahead_start or start	
ahead			
where to do next read-	readahead_index	start + size or	
ahead		ahead_start +	
		ahead_size	
the time of previous	la_index	maybe/roughly start	
readahead			
the size of previous	readahead_index - ra_index	size or ahead_size	
readahead			

Table 1: deciding the next readahead

async readahead on lookahead page The application is walking onto a readahead page with flag PG_readahead, or a *lookahead mark*. It indicates that the readahead pages in the front are dropping to lookahead_size, the threshold for pipelining. So do readahead in advance to reduce application stalls.

When called on demand, the readahead heuristics can be liberated from a bunch of special cases. The details about them will be covered in Section 3.

2.4 The new algorithm

Figure 4 shows the proposed on-demand readahead algorithm. It is composed of a list of condition-action blocks. Each condition tests for a specific case (Table 2), and most actions merely fill the readahead state with proper values (Table 3).

- **random** A small, stand-alone read. Take it as a random read, and read as is.
- **lookahead** It is lookahead time indicated by the readahead state, so ramp up the size quickly and do the next readahead.
- **readahead** It is readahead time indicated by the readahead state. We can reach here if the lookahead mark was somehow ignored (queue congestion) or skipped (sparse read). Do the same readahead as in lookahead time.
- **initial** First read on start of file. It may be accessing the whole file, so start readahead.
- **oversize** An oversize read. It cannot be submitted in one huge I/O, so do it progressively as a readahead sequence.
- miss A sequential cache miss. Start readahead.
- interleaved A lookahead hit without a supporting readahead state. It can be some interleaved sequential streams that keep invalidating each other's readahead state. The lookahead page indicates that the new readahead will be at least the second one in the readahead sequence. So get the initial readahead size and ramp it up once.

The new algorithm inherits many important behaviors from the current one, such as random reads, and the size ramp up rule on sequential readahead. There are also some notable changes:

- A new parameter page is passed into ondemand_readahead(). It tells whether the current page is present. A value of NULL indicates a synchronous readahead, otherwise an asynchronous one.
- 2. A new parameter begin_offset is introduced to indicate where the current read request begins. prev_page now simply tracks the last accessed page of previous request. Hence the new sequential access indicator becomes: sequential = (begin_offset prev_page <= 1).</p>
- 3. I/O for overlapped random reads may not be submitted as early. Suppose a 8-page random read, whose first 4 pages are overlapped with a previous read. The 2.6 readahead will emit request for all of the 8 pages before accessing the first page. While the on-demand readahead will ask for the remaining 4 pages on accessing the 5th page. Hence it avoids some unnecessary page-cache lookups, at the cost of not being able to overlap transfer of the leading cached pages with I/O for the following ones.
- 4. Linux 2.6.20 only does readahead for sequential read requests. In the new design, we loosen the criteria a bit: the lookahead hit alone can trigger the next readahead. It enables detection of interleaved reads.

It is not as safe to ignore sequentialness, but the risk is pretty low. Although we can create a set of random reads to trigger a long run of readahead sequences, it is very unlikely in reality. One possible candidate may be stride reads. But it cannot even cheat the algorithm through the size ramp-up phase, where the lookahead pages distribute in a non-uniform way.

The support of interleaved reads is minimal. It makes no extra efforts to detect interleaved reads. So the chances of discovering them is still low. Interleaved sequential reads may or may not be readahead, or may be served intermittently.

```
1 do_generic_mapping_read:
2
     for each page
3
           if page not cached
4
               call ondemand_readahead
5
           if page has lookahead mark
6
               call ondemand_readahead
7
       set prev_page to last accessed page
8
9 ondemand_readahead:
10
       if is asynchronous readahead and queue congested
11
           return
12
       if at start of file
13
           set initial sizes
       elif is small random read in wild
14
15
           read as is
16
           return
17
       elif at lookahead_index or readahead_index
18
           ramp up sizes
19
     else
20
           set initial sizes
21
           if has lookahead mark
22
               ramp up size
23
       fill readahead state
24
       submit readahead io
25
       set lookahead mark on the new page at new lookahead_index
```

Figure 4: on-demand readahead algorithm

case	description	condition
initial	read on start of file	!offset
oversize	random oversize read	!page && !sequential && size > max
random	random read	!page && !sequential
lookahead	lookahead hit	offset == ra->lookahead_index
readahead	readahead hit	offset == ra->readahead_index
miss	sequential cache miss	!page
interleaved	lookahead hit with no context	page

Table 2: detecting access patterns

case	ra_index	ra_size	la_size	
random	offset	size	0	
lookahead,readahead	ra->readahead_index	get_next_ra_size(ra)		
initial,oversize,miss	offset	get_init_ra_size(size, max) 1		
interleaved	offset + 1	get_init_ra_size() * 4	1	

Table 3: deciding readahead parameters

3 Case Studies

In this section, we investigate special situations the readahead algorithm has to confront:

- Sequential reads do not necessary translate into incremental page indexes: multi-threaded reads, retried reads, unaligned reads, and sub-page-size reads.
- 2. Readahead should not always be performed on sequential reads: cache hits, queue congestion.
- 3. Readahead may not always succeed: out of memory, queue full.
- 4. Readahead pages may be reclaimed before being read: readahead thrashing.

3.1 Cache hits

Ideally, no readahead should ever be performed on cached files. If a readahead is done on a cached file, then this can cost many pointless page cache lookups. In a typical system, reads are mostly performed on cached pages. Cache hits can far outweigh cache misses.

The 2.6 readahead detects excessive cache hits via cache_hit. It counts the continuous run of readahead pages that are found to be already cached. Whenever it goes up to VM_MAX_CACHE_HIT (=256), the flag RA_FLAG_INCACHE will be set. It disables further readahead, until a cache miss happens, which indicates that the application have walked out of the cached segment.

In summary,

- Always call page_cache_readahead();
- 2. Disable readahead after 256 cache hits; and
- 3. Enable readahead on cache miss.

That scheme works, but is not satisfactory.

1. It only works for large files. If a file is fully cached but smaller than 1*MB*, it won't be able to see the light of RA_FLAG_INCACHE, which can be a common case. Imagine a web server that caches a lot of small to medium html/png files and desktop systems.

2. Pretend that it happily enters cache-hit-noreadahead mode for a sendfile (100M) and avoids page-cache lookups. Now another overhead arises: page_cache_readahead() that used to be called once every max_readahead pages will be called on each page to ensure in time restarting of readahead after the first cache miss.

The above issues are addressed in on-demand readahead by the following rules:

- 1. Call ondemand_readahead() on cache miss;
- Call ondemand_readahead() on lookahead mark; and
- 3. Only set lookahead mark on a newly allocated readahead page.

Table 4 compares the two algorithms' behavior on various cache hit situations. It is still possible to apply the threshold of VM_MAX_CACHE_HIT in the new algorithm, but we'd prefer to keep it simple. If a random cached page happens to disable one lookahead mark, let it be. It would be too rare and non-destructive to ask for attention. As for real-time applications, they need a different policy—to persist on cache hits.

3.2 Queue Congestion

When the I/O subsystem is loaded, it becomes questionable to do readahead. In Linux 2.6, the load of each disk drive is indicated by its request queue. A typical request queue can hold up to BLKDEV_MAX_RQ (=128) requests. When a queue is 7/8 full, it is flagged as *congested*; When it is completely full, arriving new requests are simply dropped. So in the case of a congested queue, doing readahead risks wasting the CPU/memory resources: to scan through the page-cache, allocate a bunch of readahead pages, get rejected by the request system, and finally free up all the pages—a lot of fuss about nothing.

Canceling readahead requests on high I/O pressure can help a bit for the time being. However, if it's only about breaking large requests into smaller ones, the disks will be serving the same amount of data with much more seeks. In the long run, we hurt both I/O throughput and latency.

	ondemand_readahead()	page_cache_readahead()	
large cached chunk		called on every page to recheck	
full cached small files	not called		
prefetched chunks		called to do readahead	
small cached chunk	may or may not be called		
cache miss	called and do readahead now	restart readahead after first miss	

Table 4: readahead on cache hits

So the preferred way is to defer readahead on a congested queue. The on-demand readahead will do so for asynchronous readaheads. One deferred asynchronous readahead will return some time later as a synchronous one, which will always be served. The process helps smooth out the variation of load, and will not contribute more seeks to the already loaded disk system.

The current readahead basically employs the same policy. Only that the decisions on whether to force a readahead are littered throughout the code, which makes it less obvious.

3.3 Readahead thrashing

In a loaded server, the page-cache can rotate pages quickly. The readahead pages may be shifted out of the LRU queue and reclaimed, before a slow reader is able to access them in time.

Readahead thrashing can be easily detected. If a cache miss occurs inside the readahead windows, readahead thrashing happened. In this case, the current readahead decreases the next readahead size by 2. By doing so it hopes to adapt to the thrashing threshold. Unfortunately, the algorithm does not remember it. Once it steps slowly off to the thrashing threshold, the thrashings stop. It then immediately reverts back to the normal behavior of ramping up the window size by 2 or 4. Which starts a new round of thrashings. On average, about half of the readahead pages can be thrashed.

It would be even more destructive for disk throughput. Suppose that current_window is thrashed when an application is walking in the middle of it. The 2.6 readahead algorithm will be notified via handle_ra_ miss(). But it merely sets a flag RA_FLAG_MISS, and takes no action to recover the current_window pages to be accessed. do_generic_mapping_read() then starts to fault in them one by one, generating a lot of disk seeks. Overall, up to half pages may be faulted in this crude way.

The on-demand readahead takes no special action against readahead thrashing. Once thrashed, an initial readahead will be started from the current position. It does not cut down the number of thrashed pages, but does avoid the catastrophic seeks. Hence it performs much better on thrashing.

3.4 Unaligned reads

File operations work on byte ranges, while the readahead routine works on page offsets. When an application issues 10000B sized reads, which do not align perfectly to the 4K page boundary, the readahead code will see an offset + size flow of 0 + 3, 2 + 2, 4 + 3, 7 + 2, 9 + 3, 12 + 2, 14 + 3, 17 + 2, 19 + 3, Note that some requests overlap for one page. It's no longer an obvious sequential pattern.

Unaligned reads are taken care of by allowing offset == prev_page [15] in 2.6 readahead and on-demand readahead.

3.5 Retried reads

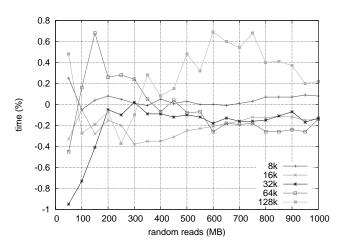
Sometimes the readahead code will receive an interesting series of requests[16] that looks like: $0+1000,10+990,20+980,30+970,\ldots$ They are one normal read followed by some retried ones. They may be issued by the retry-based AIO kernel infrastructure, or retries from the user space for unfinished sendfile()s.

This pattern can confuse the 2.6.20 readahead. Explicit coding is needed to ignore the return of reads that have already been served.

The on-demand readahead is not bothered by this issue. Because it is called on the page to be accessed now, instead of the read request.

case	2.6.20	on-demand	overheads	reasoning
sequential re-read in 4KB	20.30	20.05	-1.2%	no readahead invocation
sequential re-read in 1MB	37.68	36.48	-3.2%	
small files re-read (tar /lib)	49.13	48.47	-1.3%	no page-cache lookup
random reading sparse file	81.17	80.44	+0.9%	one extra page-cache lookup per cache miss
sequential reading sparse file	389.26	387.97	-0.3%	less readahead invocations

Table 5: measuring readahead overheads



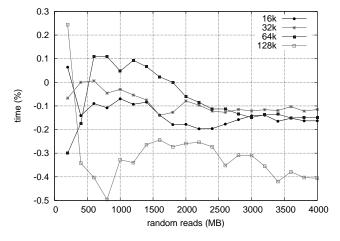


Figure 5: timing overlapped random reads

3.6 Interleaved reads

When multiple threads are reading on the same file descriptor, the individual sequential reads get interleaved and look like random ones to the readahead heuristics. Multimedia files that contain separated audio/video sections may also lead to interleaved access patterns.

Interleaved reads will totally confuse the current readahead, and are also beyond the mission of on-demand readahead. However, it does offer minimal support that may help some interleaved cases. Take, for example, the 1-page requests consisting of two streams: 0,100,1,101,2,102,... The stream starting from 0 will get readahead service, while the stream from 100 will still be regarded as random reads. The trick is that the read on page 0 triggers a readahead (the initial case), which will produce a lookahead mark. The following reads will then hit the lookahead mark, make further readahead calls and push forward the lookahead mark (the lookahead case).

4 Performance

4.1 Benchmark environment

The benchmarks are performed on a Linux 2.6.20 that is patched with the on-demand readahead. The basic setup is

- 1MB max readahead size
- 2.9GHz Intel Core 2 CPU
- 2GB memory
- 160G/8M Hitachi SATA II 7200 RPM disk

4.2 Overheads

Table 5 shows the max possible overheads for both algorithms. Each test is repeated sufficient times to get the stable result. When finished, the seconds are summed up and compared.

Cache hot sequential reads on a huge file are now faster by 1.2% for 1-page reads and by 3.2% for 256-page

reads. Cache hot reads on small files (tar /lib) see a 1.3% speed up.

We also measured the maximum possible overheads on random/sequential reads. The scenario is to do 1-page sized reads on a huge sparse file. It is 0.9% worse for random reads, and 0.3% better for sequential ones. But don't take the two numbers seriously. They will be lost in the background noise when doing large sized reads, and doing it on snail-paced disks.

4.3 Overlapped random reads

We benchmarked 8/16/32/64/128KB random reads on a 500/2000MB file. The requests are aligned to small 4KB boundaries and therefore can be overlapping with each other. On every 50/200MB read, the total seconds elapsed are recorded and compared. Figure 5 demonstrates the difference of time in a progressive way. It shows that the 128KB case is unstable, while others converge to the range (-0.2%, 0.1%), which are trivial variations.

4.4 iozone throughput

We ran the iozone benchmark with the command iozone -c -t1 -s 4096m -r 64k. That's doing 64KB non-overlapping reads on a 4GB file. The throughput numbers in Table 6 show that on-demand readahead keeps roughly the same performance.

access pattern	2.6.20	on-demand	gain
Read	62085.61	62196.38	+0.2%
Re-read	62253.49	62224.99	-0.0%
Reverse Read	50001.21	50277.75	+0.6%
Stride read	8656.21	8645.63	-0.1%
Random read	13907.86	13924.07	+0.1%
Mixed workload	19055.29	19062.68	+0.0%
Pread	62217.53	62265.27	+0.1%

Table 6: iozone throughput benchmark (KB/s)

4.5 Readahead thrashing

We boot the kernel with mem=128m single, and start a 100KB/s stream on every second. Various statistics are collected and showed in Figure 6. The thrashing begins at 20sec. The 2.6 readahead starts to overload the disk at 40sec, and eventually achieved 5MB/s maximum network throughput. The on-demand readahead throughput keeps growing, and the trend is going up to 15MB/s. That's three times better.

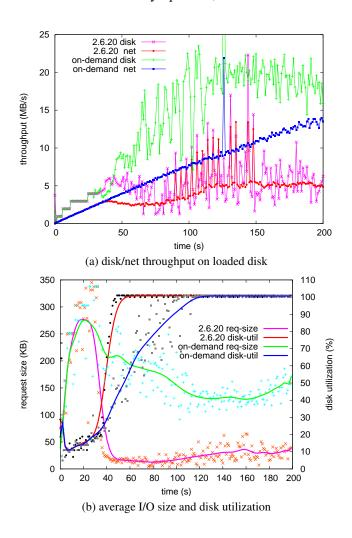


Figure 6: performance on readahead thrashing

5 Conclusion

This work greatly simplified Linux 2.6 readahead algorithm. We successfully eliminated the complexity of dual windows, cache hit/miss, unaligned reads, and retried reads. The resulting code is more clean and should be easier to work with. It maintains roughly the same behavior and performance for common sequential/random access patterns. Performance on readahead thrashing and cache hits are improved noticeably.

6 Future Work

The algorithm is still young and imperfect. It needs more benchmarks, real-world tests, and fine tuning. Look-ahead size may be a bit smaller, especially for the initial readahead. It does not impose strict sequential checks, which may or may not be good. The overlapped random reads may also be improved.

Then we can embrace all the fancy features that were missed for so long time. To name a few: interleaved reads from multimedia/multi-threaded applications; clustered random reads and chaotic semi-sequential reads from some databases; backward reads and stride reads in scientific arenas; real thrashing prevention and efficient use of readahead cache for file servers. Sure there are more. They can be packed into an optional kernel module for ease of use and maintenance.

References

- [1] Andrew Morton, [PATCH] readahead, git commit b546b96d0969de0ff55a3942c71413392cf86d2a ²
- [2] Andrew Morton, [PATCH] readahead optimisations, git commit
 213f035476c932921d6281e4d5d39585f214a2eb
- [3] Andrew Morton, [PATCH] rework readahead for congested queues, git commit
 10d05dd588a3879f9b40725a9073bc97fcd44776
- [4] Linus Torvalds, [PATCH] Simplify and speed up mmap read-around handling, git commit d5cfe1b35c4e81f4c4dc5139bd446f04870ebf90
- [5] Andrew Morton, [PATCH] Allow VFS readahead to fall to zero, git commit
 71ddf2489c68cf145fb3f11cba6152de49e02793
- [6] Ram Pai, [PATCH] readahead: multiple performance fixes, git commit 2bb300733b3647462bddb9b993a6f32d6cbcdbbc
- [7] Ram Pai, [PATCH] speed up readahead for seeky loads, git commit

ef12b3c1abce83e8e25d27bdaab6380238e792ff

- [8] Suparna Bhattacharya, Ram Pai, [PATCH] adaptive lazy readahead, git commit 87698a351b86822dabbd8c1a34c8a6d3e62e5a77
- [9] Ram Pai, Badari Pulavarty, Mingming Cao, Linux 2.6 performance improvement through readahead optimization, http://www. linuxsymposium.org/proceedings/ reprints/Reprint-Pai-OLS2004.pdf

[10] Simplified Readahead,

http://groups.google.com/group/linux.kernel/browse_thread/thread/e5f475d4a11759ba/697d85a0d86458d3?&hl=en#697d85a0d86458d3

[11] Steven Pratt, Ram Pai, [PATCH] Simplified readahead, git commit

e8eb956c01529eccc6d7407ab9529ccc6522600f

- [12] Linux: Random File I/O Regressions In 2.6, http://kerneltrap.org/node/3039
- [13] Andrew Morton, [PATCH] readahead: keep file->f_ra sane, git commit

 2ea7dd3fc9bc35ad0c3c17485949519cb691c097
- [14] *Linux: Adaptive Readahead*, http://kerneltrap.org/node/6642
- [15] Oleg Nesterov, [PATCH] readahead: improve sequential read detection, git commit
 03a554d2325ef5f3160514359330965fd7640e81
- [16] Suparna Bhattacharya, John Tran, Mike Sullivan, Chris Mason, Linux AIO Performance and Robustness for Enterprise Workloads, http://www.linuxsymposium.org/proceedings/reprints/Reprint-Bhattacharya-OLS2004.pdf

²all git commits are accessible from http://git.kernel.org/?p=linux/kernel/git/ torvalds/old-2.6-bkcvs.git